Semi-Annual Report First Half of 2017

including AIFMD Article 23 Information

(32nd Period – January to June 2017)



Nippon Building Fund Inc. http://www.nbf-m.com/nbf_e/





Contents

| To Our Unitholders | . 2 |
|--|-----|
| Competitive Advantages | 4 |
| Performance Highlights | 8 |
| Key Performance Indicators | 9 |
| Acquisitions & Dispositions | 10 |
| Sustainability Initiatives | 11 |
| Major Assets | 12 |
| Portfolio Overview | 14 |
| Location of Office Properties | 15 |
| Management Team and Management Structure | 16 |

| Investment and Distribution Policies2 | 2 |
|---|---|
| Management's Discussion and Analysis | 0 |
| Financial Statements4 | 3 |
| Notes to Financial Statements4 | 7 |
| Independent Auditor's Report6 | 4 |
| Response to Article 23 of the European Alternative Investment Fund Managers Directive6 | |
| Investors' Information8 | 5 |
| Corporate Data8 | 6 |



Note regarding the European Alternative Investment Fund Managers Directive (European Directive 2011/61/EU)

This report, which has been prepared to comply with Article 22 of the European Alternative Investment Fund Managers Directive (European Directive 2011/61/EU), or the AIFMD, also includes certain information required under Article 23 of the AIFMD. Such information required under Article 23 of the AIFMD is included in the Article 23 portion of this report starting on page 65 of this report.

To Our Unitholders

Kenichi Tanaka President and CEO of Nippon Building Fund Management Ltd.

AMAR

Market Rents for Office Buildings in Tokyo Business Districts* (Average Asking Rent & Average Vacancy Rate)



^{*} Chiyoda-ku, Chuo-ku, Minato-ku, Shinjuku-ku, and Shibuya-ku

Source: Compiled by asset management company using data from Miki Shoji Co., Ltd.

Operating Environment and Results

During the six months ended June 30, 2017 (the "32nd Period"), the Japanese economy continued on a moderate recovery trend backed by factors such as a mild increasing trend in capital investment as well as robust personal consumption against the backdrop of steady improvement in the employment and income situations, while corporate earnings improved in light of recovery in export and production.

As to the office building rental market of Tokyo's CBDs, the vacancy rate continued on a downward trend as a result of steady progress in filling vacancies through office consolidation, expansion of floor space within a building and such at existing buildings while new supply was limited. In response to such solid demand, asking rent continued on an upward trend, though slightly.

In the office building trading market, the appetite of overseas investors, domestic real estate companies and J-REITs to acquire properties continues to be strong against the backdrop of a favorable financing environment backed by the continuation of monetary easing measures. With decreasing amounts of information on prime properties for sale, the competition for acquiring properties continues to intensify, resulting in decreased expected yield and trading prices remaining high.

Under these circumstances, NBF is conducting asset management in accordance with its basic policy of "aim to achieve steady growth of its assets under management and to secure stable profits on a mid- to long-term basis."

During the 32nd period, NBF disposed Aqua Dojima East

Real Estate Trading Value (Office Buildings)

(Yen in billions) 2,500 1,500 500 0 2001 2002 2003 2004 2005 2006 2007 2008 2009 2010 2011 2012 2013 2014 2015 2016 2017 First half Second half

Source: Compiled by asset management company using data published by Japan Real Estate Institute

(beneficiary interests in trust assets, disposition price of ¥1,910 million), of which NBF owned co-ownership interest, in March 2017. Furthermore, NBF additionally acquired co-ownership interest of Kowa Nishi-Shinbashi Bldg. B (beneficiary interests in trust assets, acquisition price of ¥38 million), which NBF had already owned, in April 2017.

NBF has endeavored to expand stable revenues from its rental business with respect to its existing portfolio by reinforcing measures for maintaining occupancy rates and increasing rents upon renewal of contracts through appropriate and flexible leasing activities with a good understanding of market trends and strengthened relationship with tenants. In addition, NBF has also put forth efforts to reduce costs by properly allocating timing and cost for renovation while making strategic and rightly-focused additional invesments.

As a result of above-explained operations, as of June 30, 2017, NBF owned 74 properties with a total acquisition price of ¥1,106.6 billion and a total rentable area of 1,094,812 m². The average occupancy rate of the entire portfolio during the 32nd Period was 98.7%, a 0.5 percentage point increase from the previous period, and the total number of tenants was 1,590.

Overview of Performance and Distribution

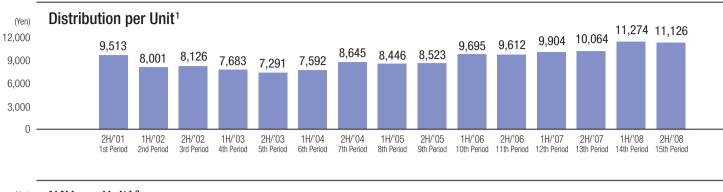
As the result of above-explained operations, NBF's performance results during the reported period consisted of operating revenues of ¥36,410 million (an increase of ¥560

million, or 1.6%, compared to the previous period), operating income from leasing activities of ¥16,443 million (an increase of ¥336 million, or 2.1%, compared to the previous period), operating income after asset management, custody and agent fees etc. of ¥15,114 million (an increase of ¥509 million, or 3.5% compared to the previous period), ordinary income of ¥13,111 million (an increase of ¥589 million, or 4.7%, compared to the previous period), and net income of ¥13,110 million (an increase of ¥589 million, or 4.7%, compared to the previous period). Moreover, gain on disposition of Aqua Dojima East will be internally retained as reserve for reduction entry in the entire amount.

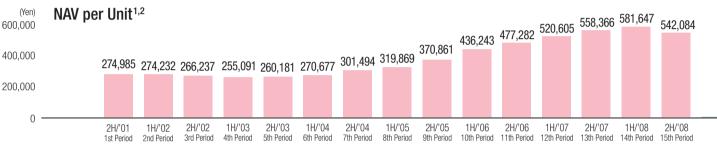
In accordance with the distribution policy prescribed in its Articles of Incorporation, NBF decided to distribute the entire amount arrived by subtracting the provision of reserve for reduction entry (¥220 million) from undistributed earnings, excluding fractions of the distribution per unit that are less than ¥1 from undistributed earnings, so that it will be enabled to deduct the maximum amount of cash distribution of profit from its taxable income through the application of preferential tax measures to investment corporations (Article 67-15 of the Act on Special Measures Concerning Taxation). As a result, the distribution per unit was ¥9,129.



New Supply of Large-Scale Office Buildings in the 23 Wards of Tokyo

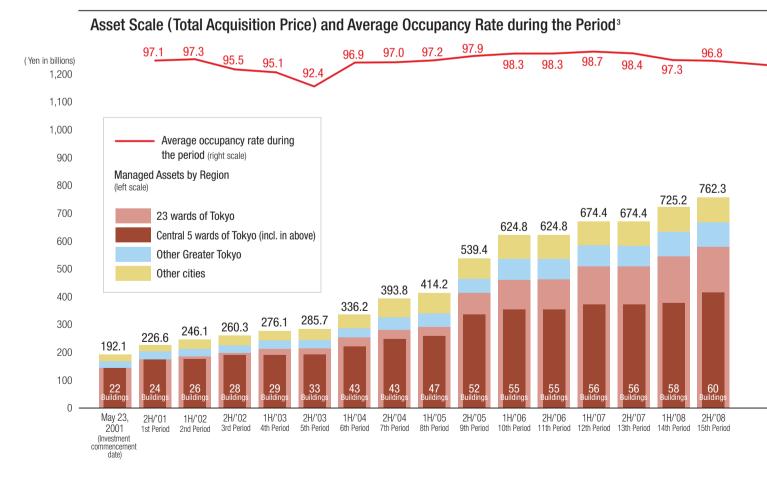




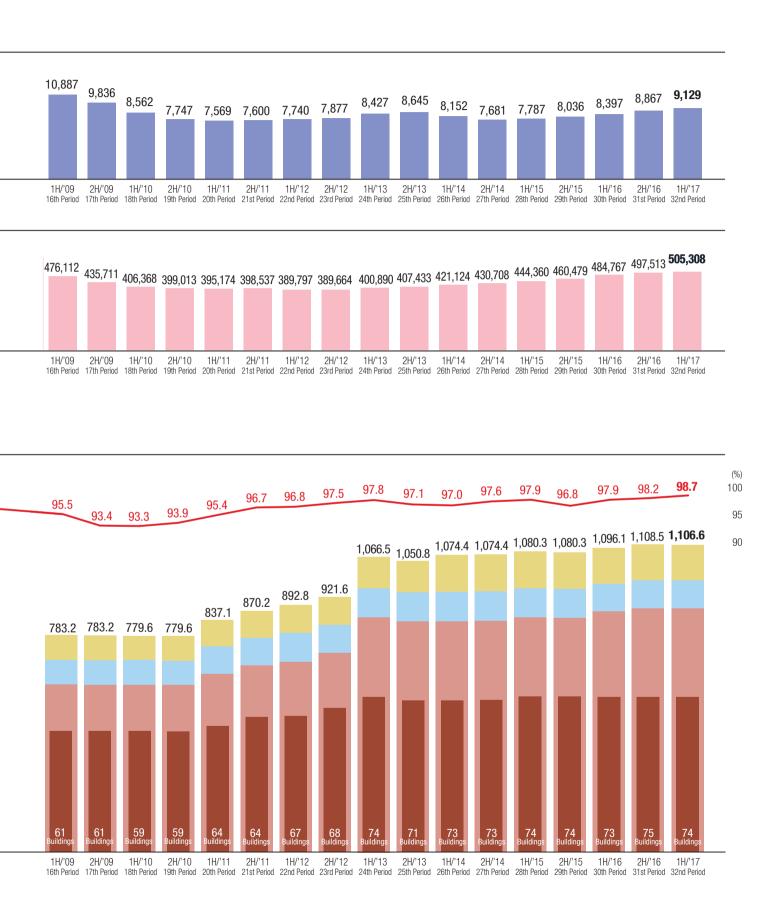


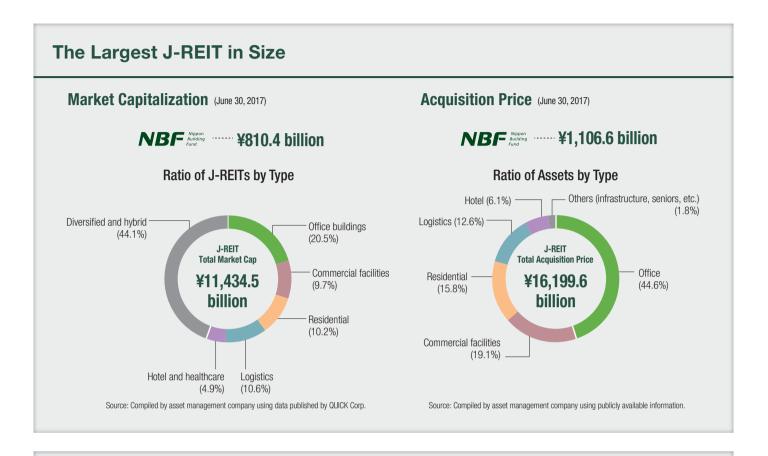
Notes: 1. Historical data for the 25th Period, the six months ended December 31, 2013, and before are adjusted for the two-for-one investment unit split.

2. NAV per unit = (Unitholders' capital at period end + Reserve for advanced depreciation in the next period (reserve - reversal) +Unrealized gain or loss on appraisal value at period end) ÷ Units issued and outstanding at period end

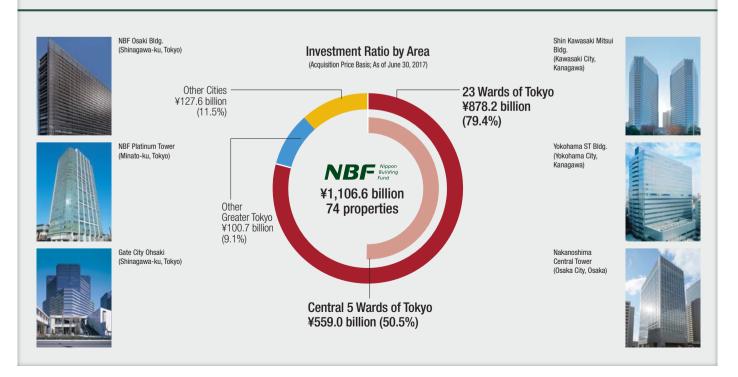


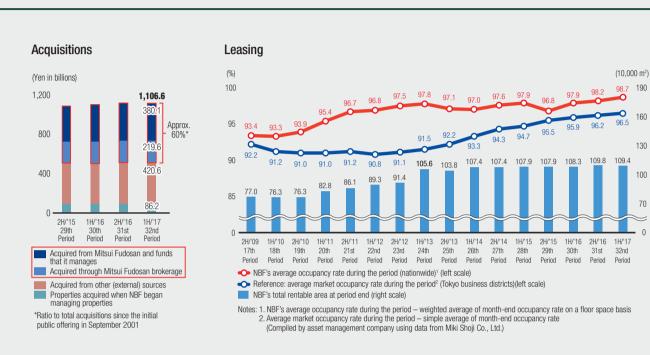
Note: 3. Average occupancy rate during the period: weighted average of month-end occupancy rate on a floor space basis





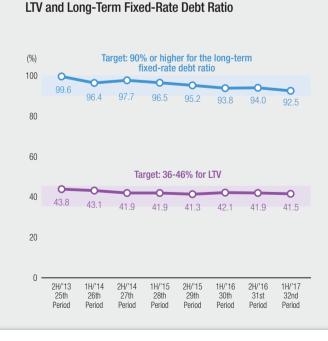
A Portfolio Focused on Tokyo





Collaboration with Sponsor



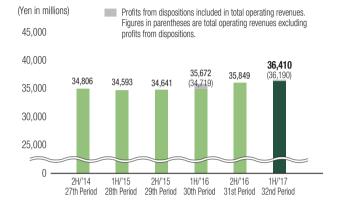




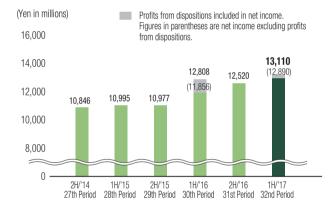


Performance Highlights

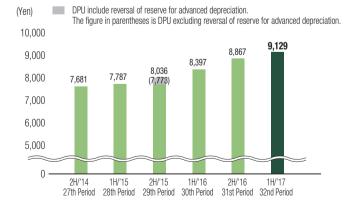
Total Operating Revenues



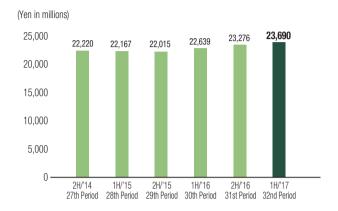
Net Income



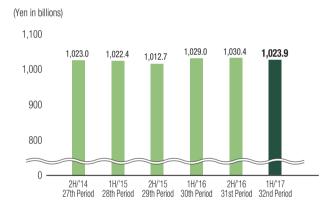
DPU



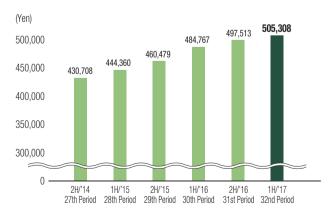
NOI from Property Leasing Activities¹



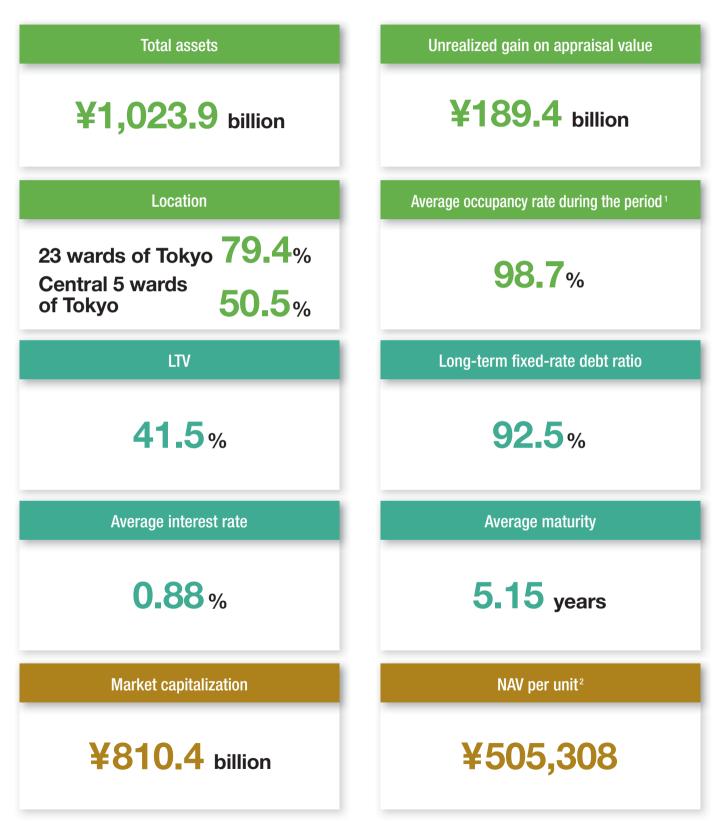
Total Assets



NAV per Unit



Note: 1. NOI from property leasing activities does not include such items as gain or loss on sale of investment properties.



Notes: 1. Average occupancy rate during the period :weighted average of month-end occupancy rate on a floor space basis

2. NAV per unit : (Unitholders' capital at period end + Reserve for advanced depreciation in the next period (reserve - reversal)

+ Unrealized gain or loss on appraisal value at period end) ÷ Units issued and outstanding at period end

Acquisitions & Dispositions



Environmental Evaluation

NBF Received a "Green Star" Rating (the most Superior Evaluation) in the Global Real Estate Sustainability Benchmark (GRESB) Survey

In the 2017 Assessment, the following initiatives of NBF were highly evaluated in both dimensions of "Management and Policy" and "Implementation and Measurement" as sustainability efforts, and NBF received a "Green Star" rating, the most superior rating, for the third consecutive year. NBF also received a "4 Star," based on its overall GRESB Score ranking.

GRESB Overview

The Global Real Estate Sustainability Benchmark (GRESB) survey is an indicator that evaluates the sustainability initiatives of real estate companies and REITs rather than particular real assets.



Examples

Disaster Prevention and BCP Measures

Enhancement work on emergency power generator oil tank

Enabling longer hours of emergency power supply



Nakanoshima Central Tower

Renewal and earthquake-resistance improvement of elevators Seismic performance improvement by control mechanism renewal and



Shinjuku Mitsui Bldg. No. 2

Energy Efficiency Measures

HVAC Upgrades

Energy performance improvement by upgrading to high-efficiency equipment



NBF Utsunomiya Bldg.

Cooperation with Stakeholders and Community Engagement Initiatives

Various Events, Etc.

Working with various stakeholders

Training of building maintenance companies



Lunchtime concert

NBF Toyosu Canal Front



23 Wards of Tokyo



Other Greater Tokyo






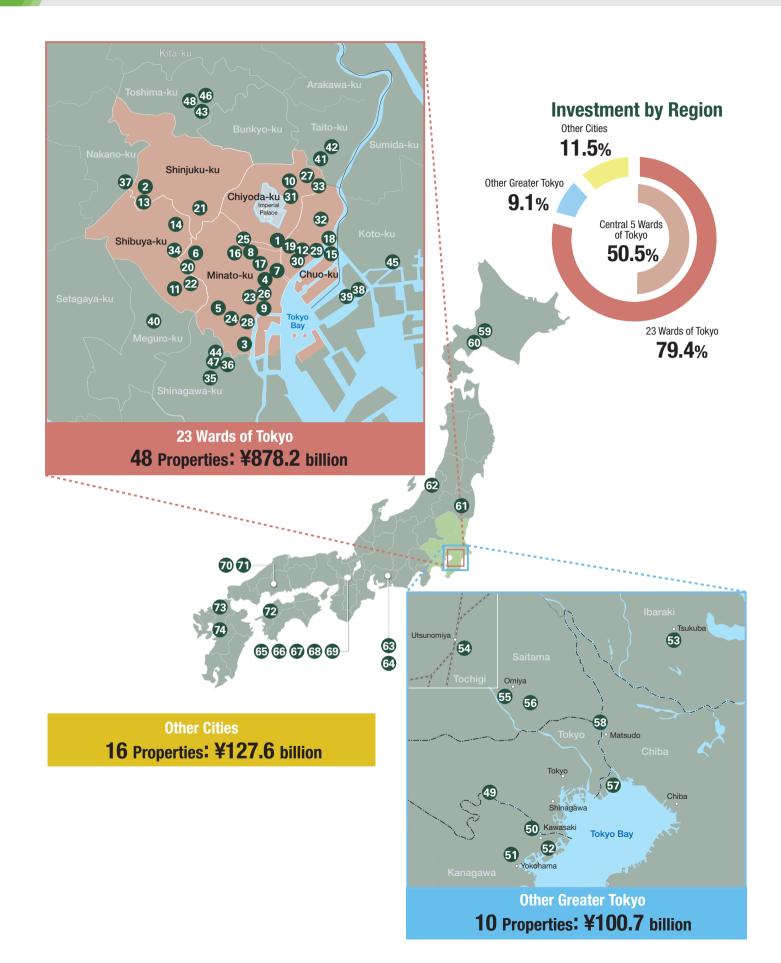
Other Cities





| Property Name | Acquisition Price (Yen in millions) | Book Value (Yen in millions) | Appraisal Value (Yen in millions) | Total Rentable Area (m ²) | Total Leased Area (m ²) | Occupancy Rate (%) | Total Number of Ten |
|---|-------------------------------------|------------------------------|-----------------------------------|---------------------------------------|-------------------------------------|--------------------|---------------------|
| NBF Hibiya Bldg. | 63,500 | 63,757 | 56,600 | 27,572 | 27,471 | 99.6 | 93 |
| Nishi-Shinjuku Mitsui Bldg. | 45,213 | 33,381 | 41,300 | 33,458 | 33,330 | 99.6 | 46 |
| Mitsubishi Heavy Industries Head Office Bldg. | 36,300 | 35,685 | 48,000 | 35,641 | 35,121 | 98.5 | 10 |
| Shiba NBF Tower | | | | | | 100.0 | 31 |
| | 32,000 | 27,140 | 28,400 | 24,730 | 24,730 | | |
| NBF Platinum Tower | 31,000 | 26,314 | 60,800 | 33,503 | 33,503 | 100.0 | 7 |
| NBF Minami-Aoyama Bldg. | 31,000 | 31,490 | 19,100 | 9,631 | 9,521 | 98.9 | 11 |
| NBF COMODIO Shiodome | 28,800 | 27,764 | 33,700 | 20,538 | 19,978 | 97.3 | 17 |
| Toranomon Kotohira Tower | 24,543 | 18,449 | 35,000 | 16,848 | 15,341 | 91.1 | 23 |
| | | | | | | | |
| Celestine Shiba Mitsui Bldg. | 22,500 | 22,222 | 26,400 | 16,915 | 16,915 | 100.0 | 10 |
| NBF Ochanomizu Bldg. | 20,840 | 19,997 | 13,800 | 6,627 | 6,627 | 100.0 | 6 |
| NBF Shibuya Garden Front | 20,269 | 18,779 | 31,300 | 16,516 | 16,516 | 100.0 | 1 |
| NBF Ginza Street Bldg. | 17,000 | 17,520 | 16,900 | 3,440 | 3,440 | 100.0 | 1 |
| * | | | | | | | |
| Shinjuku Mitsui Bldg. No.2 | 16,285 | 15,770 | 18,500 | 14,828 | 14,090 | 95.0 | 46 |
| GSK Bldg. | 14,434 | 11,535 | 14,500 | 20,426 | 20,426 | 100.0 | 1 |
| River City M-SQUARE | 13,350 | 12,113 | 16,300 | 16,261 | 16,261 | 100.0 | 7 |
| NBF Toranomon Bldg. | 13,337 | 13,090 | 17,000 | 10,067 | 10,028 | 99.6 | 13 |
| | | | | | | | |
| Kowa Nishi-Shinbashi Bldg. B | 13,303 | 11,076 | 14,500 | 10,173 | 10,173 | 100.0 | 20 |
| IBF Shinkawa Bldg. | 12,614 | 11,705 | 14,700 | 17,307 | 17,185 | 99.3 | 35 |
| Shinbashi M-SQUARE | 11,900 | 11,647 | 14,800 | 5,392 | 5,169 | 95.9 | 6 |
| NBF Alliance | 9,126 | 9,320 | 12,500 | 4,033 | 4,033 | 100.0 | 7 |
| | | 9,320 | | | | | |
| /otsuya Medical Bldg. | 8,800 | 7,686 | 7,600 | 7,481 | 7,349 | 98.2 | 39 |
| NBF Shibuya East | 8,000 | 8,073 | 7,150 | 4,999 | 4,999 | 100.0 | 4 |
| NBF Shibakouen Bldg. | 6,770 | 6,114 | 8,150 | 7,084 | 6,981 | 98.6 | 16 |
| NBF Takanawa Bldg. | | | | | | | 15 |
| 0 | 6,667 | 6,303 | 7,190 | 10,450 | 10,450 | 100.0 | |
| IBF Akasaka Sanno Square | 6,250 | 6,266 | 6,550 | 5,258 | 5,258 | 100.0 | 6 |
| NBF Shibakouen Daimon Street Bldg. | 6,100 | 6,205 | 4,400 | 3,432 | 3,432 | 100.0 | 8 |
| NBF Kandasudacho Bldg. | 5,960 | 5,848 | 8,090 | 4,470 | 4,470 | 100.0 | 9 |
| Sumitomo Densetsu Bldg. | 5,365 | 4,719 | 5,710 | 5,991 | 5,991 | 100.0 | 1 |
| 6 | | | | | | | |
| NBF Higashi-Ginza Square | 5,200 | 4,392 | 7,810 | 4,871 | 4,871 | 100.0 | 6 |
| Panasonic Tokyo Shiodome Bldg. | 5,075 | 4,953 | 6,120 | 4,577 | 4,577 | 100.0 | 1 |
| NBF Ogawamachi Bldg. | 4,940 | 5,068 | 5,880 | 4,805 | 4,805 | 100.0 | 16 |
| Nihonbashi Kabuto-cho M-SQUARE | 4,850 | 4,526 | 5,560 | 3,298 | 3,137 | 95.1 | 1 |
| | | | | | | | |
| Ryukakusan Bldg. | 4,050 | 4,344 | 4,870 | 5,332 | 5,332 | 100.0 | 12 |
| Jingumae M-SQUARE | 3,700 | 3,339 | 3,980 | 7,232 | 7,232 | 100.0 | 8 |
| VBF Osaki Bldg. | 66,660 | 65,791 | 85,900 | 74,425 | 74,425 | 100.0 | 1 |
| Gate City Ohsaki | | 48,996 | | 41,881 | 40,413 | 96.5 | 78 |
| | 57,281 | | 66,900 | | | | |
| Vakanosakaue Sunbright Twin | 40,750 | 36,320 | 30,000 | 31,959 | 31,959 | 100.0 | 20 |
| VBF Toyosu Canal Front | 35,200 | 29,372 | 36,000 | 36,661 | 36,661 | 100.0 | 14 |
| NBF Toyosu Garden Front | 25,018 | 22,665 | 29,100 | 28,289 | 28,289 | 100.0 | 4 |
| | | | | | | | 18 |
| lakameguro GT Tower | 23,856 | 17,348 | 21,800 | 21,423 | 21,369 | 99.8 | |
| Jeno East Tower | 21,600 | 21,564 | 22,100 | 17,227 | 17,227 | 100.0 | 2 |
| IBF Ueno Bldg. | 10,400 | 9,236 | 9,290 | 8,504 | 8,504 | 100.0 | 6 |
| NBF Ikebukuro East | 8,630 | 9,055 | 10,700 | 11,073 | 11,073 | 100.0 | 21 |
| | | | | | | | 14 |
| ligashi Gotanda Square | 8,350 | 7,712 | 8,300 | 6,166 | 6,166 | 100.0 | |
| Toyo-cho Center Bldg. | 7,800 | 8,124 | 8,460 | 11,294 | 11,294 | 100.0 | 1 |
| VBF Ikebukuro Tower | 4,695 | 4,224 | 5,720 | 5,631 | 5,631 | 100.0 | 18 |
| Dsaki Bright Core/Bright Plaza | 4,500 | 4,522 | 4,800 | 2,784 | 2,784 | 100.0 | 20 |
| 0 0 | | | | | | | |
| IBF Ikebukuro City Bldg. | 4,428 | 4,097 | 5,420 | 5,127 | 5,127 | 100.0 | 9 |
| ards of Tokyo (48 properties) | 878,211 | 805,636 | 967,650 | 725,640 | 719,673 | 99.2 | 759 |
| Chofu South Gate Bldg. | 9,320 | 8,170 | 10,300 | 13,762 | 13,762 | 100.0 | 1 |
| Shin-Kawasaki Mitsui Bldg. | 25,820 | 22,112 | 23,100 | 39,837 | 38,798 | 97.4 | 22 |
| | | | | | | | |
| okohama ST Bldg. | 13,529 | 12,726 | 15,000 | 20,046 | 19,912 | 99.3 | 92 |
| Parale Mitsui Bldg. | 3,800 | 3,131 | 3,830 | 12,545 | 12,181 | 97.1 | 32 |
| sukuba Mitsui Bldg. | 8,875 | 7,365 | 8,260 | 16,832 | 16,697 | 99.2 | 63 |
| VBF Utsunomiva Bldg. | 2,435 | 2,227 | 2,100 | 6,160 | 5,848 | 94.9 | 40 |
| | | | | | | | |
| S-ino Omiya North Wing | 16,816 | 13,584 | 20,500 | 20,698 | 20,698 | 100.0 | 43 |
| NBF Urawa Bldg. | 2,000 | 1,806 | 2,360 | 3,455 | 3,455 | 100.0 | 12 |
| IBF Shin-Urayasu Tower | 15,700 | 15,611 | 10,100 | 22,760 | 21,488 | 94.4 | 52 |
| IBF Matsudo Bldg. | 2,455 | 2,254 | 2,420 | 4,770 | 4,690 | 98.3 | 25 |
| | | | | | | | |
| r Greater Tokyo (10 properties) | 100,751 | 88,990 | 97,970 | 160,864 | 157,529 | 97.9 | 382 |
| Sapporo L-Plaza | 4,404 | 3,148 | 7,110 | 11,396 | 11,396 | 100.0 | 13 |
| IBF Sapporo Minami Nijo Bldg. | 1,870 | 1,582 | 1,470 | 5,351 | 5,351 | 100.0 | 3 |
| NBF Unix Bldg. | 4,028 | 2,840 | 3,350 | 13,355 | 13,355 | 100.0 | 55 |
| | | | | | | | |
| IBF Niigata Telecom Bldg. | 3,957 | 3,424 | 2,690 | 10,193 | 9,830 | 96.4 | 33 |
| Sumitomo Mitsui Banking Nagoya Bldg. | 14,900 | 14,483 | 16,500 | 17,658 | 16,981 | 96.2 | 11 |
| IBF Nagoya Hirokoji Bldg. | 7,232 | 6,274 | 7,310 | 9,876 | 9,637 | 97.6 | 22 |
| qua Dojima NBF Tower | 17,810 | 15,909 | 17,600 | 21,917 | 21,339 | 97.4 | 44 |
| | | | | | | | |
| lakanoshima Central Tower | 14,900 | 14,436 | 16,900 | 17,330 | 16,789 | 96.9 | 27 |
| Shinanobashi Mitsui Bldg. | 14,400 | 10,421 | 12,900 | 25,314 | 24,281 | 95.9 | 63 |
| akaisuji-Honmachi Center Bldg. | 12,700 | 12,085 | 13,500 | 23,230 | 23,230 | 100.0 | 50 |
| | | | | | | | 30 |
| Sun Mullion NBF Tower | 10,500 | 7,138 | 6,280 | 14,954 | 14,954 | 100.0 | |
| IBF Hiroshima Tatemachi Bldg. | 2,930 | 2,643 | 2,490 | 5,567 | 5,567 | 100.0 | 30 |
| liroshima Fukuromachi Bldg. | 2,215 | 1,833 | 2,370 | 3,927 | 3,885 | 98.9 | 12 |
| NBF Matsuyama Nichigin-mae Bldg. | 3,310 | 3,069 | 3,760 | 5,983 | 5,983 | 100.0 | 22 |
| | | | | | | | |
| lakata Gion M-SQUARE | 8,000 | 6,898 | 10,300 | 14,328 | 14,328 | 100.0 | 18 |
| NBF Kumamoto Bldg. | 4,500 | 3,870 | 3,920 | 7,931 | 7,931 | 100.0 | 16 |
| r Cities (16 properties) | 127.658 | 110.060 | 128,450 | 208.308 | 204.837 | 98.3 | 449 |
| | | | | | | | |
| l (74 properties) | 1,106,620 | 1,004,686 | 1,194,070 | 1,094,812 | 1,082,040 | 98.8 | 1,590 |





Nippon Building Fund Inc. (NBF) is an investment corporation that aims to achieve steady growth of its assets under management and to secure stable profits on a mid- to long-term basis. NBF continues to do its utmost for investors.

Nippon Building Fund Inc.

Nippon Building Fund Inc. is an investment corporation established with the objective of investing in assets, primarily Designated Assets as defined by the Investment Trust Law of Japan. NBF entrusts the management of its assets to Nippon Building Fund Management Ltd., which is an asset management company.

NBF's primary investment objective is to achieve steady growth of its assets under management and to secure stable profits on a mid- to long-term basis. NBF achieves this objective by investing in real estate consisting of buildings primarily used for offices with their underlying land located in the central business districts (CBDs) of Tokyo, other Greater Tokyo and other cities in Japan. NBF also invests in securities, beneficiary certificates representing beneficial interests in trusts and other assets backed by office properties.

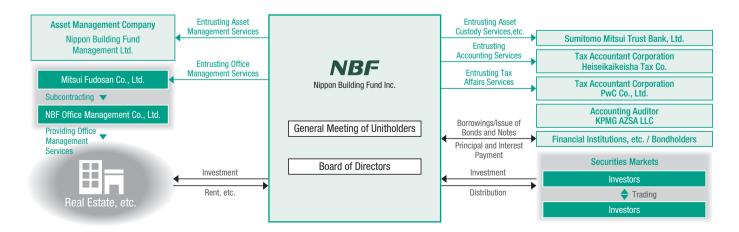
General Meeting of Unitholders

Specific matters pertaining to NBF that are subject to the Investment Trust Law of Japan or the Company's Articles of Incorporation are decided by resolution of the General Meeting of Unitholders, which convenes at least once every two years, in principle. The tenth General Meeting of Unitholders convened on March 15, 2017. The date of the next General Meeting of Unitholders has not been set. The General Meeting of Unitholders adopts or vetoes resolutions on the basis of a simple majority of the voting rights of unitholders in attendance, unless otherwise stipulated by laws, regulations or NBF's Articles of Incorporation. Decisions on substantive matters such as changes in the Articles of Incorporation require the attendance of unitholders that control a simple majority of total units issued and outstanding, and a two-thirds majority of the voting rights of such unitholders. In addition, any change in the asset management policies and standards, which are stipulated by NBF's Articles of Incorporation, requires an extraordinary resolution of unitholders as outlined above.

Executive Directors, Supervisory Directors and the Board of Directors

NBF's Articles of Incorporation stipulate that NBF must have one or more executive directors and four or fewer supervisory directors, but the number of supervisory directors must always be at least one greater than the number of executive directors. As of September 30, 2017, NBF had one executive director and three supervisory directors.

NBF's executive director is responsible for business execution and has authority for all judicial and extrajudicial proceedings related to the operations of NBF. Supervisory directors are responsible for supervising execution by the executive director.



Management Team



From left: Masahiko Yamazaki, Yoshiki Kageyama, Hakaru Goto, Yutaka Kawakami

| | Name | Career Summary |
|-----------------------|-------------------|---|
| Executive Director | Yoshiki Kageyama | Appointed Executive Director of NBF in March 2015 after serving as a standing auditor of Mitsui Fudosan Realty Co., Ltd. Reappointed in March 2017. |
| | Hakaru Goto | Appointed Supervisory Director of NBF in March 2015 and reappointed in March 2017. Real Estate Appraiser. |
| Supervisory Directors | Masahiko Yamazaki | Appointed Supervisory Director of NBF in March 2017. Attorney. |
| | Yutaka Kawakami | Appointed Supervisory Director of NBF in March 2017. Certified Public Accountant. |

The Board of Directors consists of the executive and supervisory directors. Its responsibilities include authorizing business execution and supervising the performance of the executive director. Resolutions by the Board of Directors require a simple majority with more than half of the members of the Board in attendance.

The bylaws of NBF's Board of Directors stipulate that executive and supervisory directors may not participate in decisions in which they have a vested interest. Executive and supervisory directors with such financial interest shall not be included in the number of executive and supervisory directors in attendance for such decisions. The terms of office of the executive director and supervisory directors are two years from the time they assume office. The terms of executive directors and supervisory directors selected to fill a vacancy or to increase the number of directors expire at the same time as the remaining terms of their predecessors or the current directors.

An executive director was reelected with the consent of unitholders at the General Meeting of Unitholders held on March 15, 2017. One of the three supervisory directors was reelected and two new supervisory directors were elected at the same time, and assumed office on March 17, 2017.

Nippon Building Fund Management Ltd.

NBF entrusts asset management to Nippon Building Fund Management Ltd. under an asset management agreement.

Matters Entrusted to Nippon Building Fund Management Ltd.

As the asset management company required by the Investment Trust Law of Japan, Nippon Building Fund Management Ltd. manages NBF's assets in accordance with the asset management objectives and policies stipulated by NBF's Articles of Incorporation. In addition, in accordance with the manager of general administration contract designating Nippon Building Fund Management Ltd. as the institutional manager of NBF's assets, Nippon Building Fund Management Ltd. executes certain responsibilities in connection with the operation of the General Meeting of Shareholders and the Board of Directors as manager of general administration.

History of NBFM

NBFM is an Asset Management Company which is a limited liability company duly established under the laws of Japan. Major events in the history of NBFM are as follows.

| September 19, 2000 | Established |
|--------------------|---|
| November 17, 2000 | Obtained license as a building lots and building transactions agent under the Building Lots and Building Transactions Law |
| January 29, 2001 | Obtained approval as a discretionary transaction agent under the Building Lots and Building Transactions Law |
| February 15, 2001 | Registered as a general real estate investment advisor under the Real Estate Investment Advisor Registration Regulations |
| March 7, 2001 | Obtained approval as an Asset Management Company under the Investment Trust Law of Japan |
| March 22, 2001 | Increased capital from ¥100 million to ¥198 million |
| May 23, 2001 | Changed name (from "MF Asset Management Co., Ltd." to "Office Building Fund Management Japan Limited") |
| June 16, 2001 | Increased capital from ¥198 million to ¥495 million |
| March 14, 2003 | Changed name (from "Office Building Fund Management Japan Limited" to "Nippon Building Fund Management Ltd.") |
| September 30, 2007 | Registered as a financial instruments firm with the Kanto Local Finance Bureau Chief (Financial Instruments) No. 371 |
| | |

List of Shareholders (As of September 30, 2017)

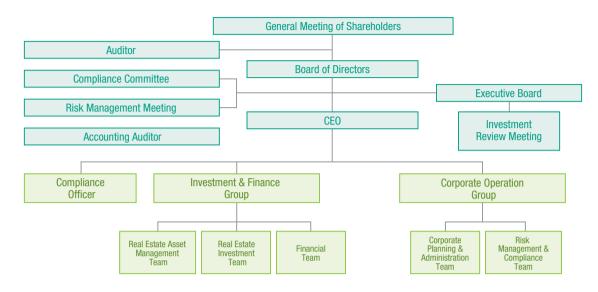
| | Number | |
|-------------------------------------|-----------------|---------|
| Name | of Shares Owned | Percent |
| Mitsui Fudosan Co., Ltd. | 4,554 | 46.0% |
| Sumitomo Life Insurance Company | 3,465 | 35.0 |
| Sumitomo Mitsui Trust Bank, Limited | 495 | 5.0 |
| Sumitomo Mitsui Banking Corporation | 495 | 5.0 |
| Daido Life Insurance Company | 297 | 3.0 |
| Mitsui Sumitomo Insurance Co., Ltd. | 297 | 3.0 |
| Britel Fund Trustees Limited | 297 | 3.0 |
| Total | 9,900 | 100.0% |

Outline of Financial Condition

An outline of the financial condition of NBFM is as follows. Outline of principal assets and liabilities for the most recent fiscal year:

| As of March 31, 2017 | (Yen in millions) |
|----------------------|-------------------|
| Total Assets | ¥2,476 |
| Total Liabilities | 441 |
| Total Net Assets | 2,035 |

Management Structure



Management Structure of Nippon Building Fund Management Ltd.

The Board of Directors makes decisions on the basic management policies of Nippon Building Fund Management Ltd. and oversees execution of the duties of the representative director. The president, who is the representative director, supervises and executes the operations of Nippon Building Fund Management Ltd. The heads of the Investment & Finance Group and the Corporate Operation Group also serve as directors, and oversee their respective divisions under the direction and oversight of the president. Corporate auditors conduct accounting audits and operational audits of Nippon Building Fund Management Ltd. The Compliance Officer oversees compliance for the asset management company and is responsible for internal administration in connection with internal audits at the asset management company.

Directors and Staff

As of September 30, 2017, the directors and corporate auditors of NBFM are as follows. The staff other than directors and auditors of NBFM is comprised of 23 persons.

Name of Directors and Auditors Title

| Kenichi Tanaka | President & CEO (standing) |
|-----------------|---|
| Morio Shibata | Director, Head of Investment & Finance Group (standing) |
| Miki Takahashi | Director, Head of Corporate Operation Group (standing) |
| Hiromu Yamanaka | Director (part-time) |
| Fuminori Tamura | Director (part-time) |
| Yoichi Kunikane | Auditor (part-time) |
| Kenshi Ueda | Auditor (part-time) |

Compliance Initiatives

The management of NBF and Nippon Building Fund Management Ltd. conduct honest and appropriate business activities while maintaining rigorous compliance by adhering to all relevant laws and regulations, based on a high level of corporate ethics.

The bylaws of NBF's Board of Directors stipulate that Board of Directors' meetings are to be held at least once every three months. In practice, NBF holds such meetings once a month. At Board meetings, the executive director reports on the execution of his duties and supervisory directors ensure that oversight and check-and-balance systems are functioning properly.

Nippon Building Fund Management Ltd. views compliance as a management strategy, with a fundamental compliance policy of conducting operations honestly and fairly while maintaining a rigorous compliance system based on a high level of corporate ethics. Specifically, Nippon Building Fund Management Ltd. has established a Compliance Committee, consisting of the Compliance Officer, the president, the head of the Investment & Finance Group, the head of the Corporate Operation Group and an outside committee member. Initiatives to enhance awareness of and adherence to compliance include the establishment of Compliance Rules and a Compliance Manual. In addition, a Compliance Program is formulated each year to verify the progress of the execution plan for that year and identify any problem areas.

Risk Management System

NBF and Nippon Building Fund Management Ltd. have established the following risk management system to avoid and minimize risks related to investments.

NBF

NBF's Risk Management Regulations define risk management policies and procedures. The Risk Management Meeting convenes once every three months and undertakes deliberation, monitoring and other initiatives to ensure that the entrusted asset managers are conducting their duties with due care in good faith in a manner consistent with its fiduciary duty to the conservation and maintenance of entrusted assets.

Nippon Building Fund Management Ltd.

Nippon Building Fund Management Ltd. formulates a Management Policy, a Medium-to-Long-Term Asset Management Policy and an Annual Management Plan to follow in managing NBF's assets. In addition, Nippon Building Fund Management Ltd. has set Asset Management Guidelines as a set of standards to follow.

Policy and Management System for Dealing with Conflict of Interest Transactions Fundamental Policy on Conflict of Interest Transactions

Nippon Building Fund Management Ltd. is constantly aware of its accountability to NBF and NBF's unitholders with regard to any transactions in which the interests of NBF and the interests of Nippon Building Fund Management Ltd. and its related corporations or customers may conflict. Nippon Building Fund Management Ltd. follows voluntary rules stipulated in laws and internal bylaws to proactively prevent conflicts of interest.

All decisions made in executing the management of NBF's assets are subject to the approval of the president, and are made after going through discussions by the Investment Review Meeting and Executive Board of Nippon Building Fund Management Ltd. Sponsor companies are not permitted to intervene in the decision-making process.

Voluntary Rules for Conflict of Interest Transactions Stipulated in Internal Bylaws

Nippon Building Fund Management Ltd. has set voluntary rules in its internal bylaws to address transactions with parties, including sponsor companies that have interests in Nippon Building Fund Management Ltd.

The voluntary rules require the Investment Division, which initiates the transaction, as well as the Compliance Department, the Investment Review Meeting and other units to protect NBF's managed assets and profits by fully examining the transaction contents according to the voluntary rules set in the internal bylaws in the event of a transaction in which the interests of Nippon Building Fund Management Ltd. and parties that have interests in Nippon Building Fund Management Ltd. may conflict with the interests of NBF. These rules are designed from the standpoint of accountability to NBF and its unitholders.

In examining the transaction contents, Nippon Building Fund Management Ltd. solicits the opinions of attorneys, certified tax accountants and other third-party experts as needed. In addition, when purchasing real estate or other assets from parties that have interests in Nippon Building Fund Management Ltd., the purchase price is strictly set, in principle no higher than the appraised value according to a real estate appraiser with no vested interest.

Sustainability Initiatives Policy for Initiatives

Nippon Building Fund Management Ltd. ("NBFM"), to which Nippon Building Fund Inc. ("NBF") entrusts asset management services, established a "Policy for Environmental Considerations" in March 2015.

Basic Policy

NBFM, in recognition of the importance of environmental considerations, etc. for carrying out real property investment and management activities, strives to achieve asset management activities giving consideration to reduction of environmental load, enhancement of safety, security and comfort, as well as diversified affiliations and collaborations with various entities, in line with the "Group Environmental Policy" established by the Mitsui Fudosan Group.

Initiatives for Environmental Considerations

(1) Reduction of environmental load

- Promoting energy saving and reduction of CO₂ emissions By promoting efficient use of energy in real property investment and management activities and pursuing introduction of energy-saving facilities, etc., NBFM endeavors to reduce CO₂ emissions through energy saving.
- Preserving the water environment and promoting resource saving and waste reduction

NBFM aims to preserve the water environment by initiatives for saving water and introduction of water-saving devices. NBFM also makes an effort to promote the 3Rs (reduce, reuse and recycle) for resource saving and waste reduction.

(2) Enhancement of safety, security and comfort

• Enhancement of safety and security

NBFM promotes improvement of response times during emergencies and strengthens preparedness during normal times, and strives to implement disaster prevention and BCP measures in office buildings, the major assets for which it manages investments.

Enhancement of comfort

NBFM aims to improve customer satisfaction (CS) of tenants of office buildings, the major assets for NBFM's management of investment, by enhancing the level of comfort.

Diversified Affiliations and Collaborations with Various Entities

(1) Coordination with outside related parties

To implement this Policy, NBFM strives to collaborate and cooperate with outside related parties such as property management companies, tenants and local communities, etc.

(2) Training of officers and employees

NBFM aims to improve awareness of environmental considerations by training its officers and employees through continuous implementation of education and encouragement of activities relating thereto.

Information Disclosure to Related Parties such as Investors, and Utilization of Environmental Certification and Evaluation

NBFM endeavors to actively disclose this Policy and its compliance herewith, etc. to related parties such as investors and tenants. In addition, NBFM will consider the use of environmental certification and evaluation to achieve goals based on this Policy.

Asset Management Fee Structure Operation

Nippon Building Fund Management Ltd. undertakes asset management of NBF pursuant to an Asset Management Entrustment Agreement based on an entrustment from NBF in accordance with the Articles of Incorporation of NBF and the Investment Objects and Policies set forth therein. In addition, Nippon Building Fund Management Ltd. undertakes management of the general affairs of the general meeting of unitholders and the Board of Directors as Administrative Agent regarding the Management of Institutions based on an entrustment from NBF and pursuant to an Agreement for General Administration Regarding the Management of Institutions.

Fees for the Asset Management Operation Management Fees 1

The amount equivalent to 2.5% effective from July 1, 2003 of the amount of the revenue arising from Real Estate, etc. as calculated on each closing date (provided, however, that revenues from the sale of Real Estate, etc. and other Managed Assets will be excluded) will be payable.

Management Fees 2

The amount equivalent to 3% of income before income tax (provided, however, that in the event a loss is carried forward, then the amount of income before income taxes remaining after such loss has been covered) prior to deduction of Management Fees 2 as calculated on each closing date will be payable.

Management Fees 3

In the event that Real Estate, etc. is newly acquired (in the event of merger, succession of status by merger), compensation equivalent to the total amount of the acquisition price of said Real Estate, etc. (meaning the acquisition price of both land and buildings, in the event of the simultaneous acquisition of multiple units of Real Estate, etc., the acquisition price of each item, and in the event of merger, the appraised value of Real Estate, etc. succeeded by NBF at the time of the merger, provided, however, that national consumption tax, regional consumption tax and miscellaneous costs of acquisition are excluded) multiplied by the following percentage rates will, in principle, be payable, provided, however, that with the approval of the directors of NBF, compensation may be calculated using different rates not exceeding the following rates.

| • The portion up to and including ¥10,000 million | 0.5% |
|--|---------|
| The portion exceeding ¥10,000 million up to and including ¥30,000 million | 0.2% |
| The portion exceeding ¥30,000 million up to and | |
| including ¥50,000 million | 0.05% |
| • The portion exceeding ¥50,000 million | nothing |

Investment Policies of NBF

A. Basic Policies

NBF's primary investment objective is to achieve steady growth of its assets under management and to secure stable profits on a mid- to long-term basis. NBF achieves this objective by investing in real estate consisting of buildings primarily used for offices with their underlying land located in the Tokyo central business districts (hereinafter "CBDs"), Other Greater Tokyo and Other Cities in Japan as well as securities, beneficiary certificates representing beneficial interests in trusts (hereinafter "beneficiary certificates") and other assets backed by office properties (collectively hereinafter "Real Estate, etc.") ("Investment Objectives and Policies," Articles of Incorporation). (Reference to laws, legal documents, etc. used as the basis or sources hereof are set forth in parenthesis herein.)

B. Investment Strategy

Nippon Building Fund Management Ltd. ("NBFM"), based on the investment strategy of NBF set forth below, invests and manages the assets of NBF. NBFM has established asset management guidelines based on the Articles of Incorporation of NBF and in accordance with the investment strategy of NBF.

(1) Strategy for Creation of the Portfolio

The goal of the portfolio is to generate steady growth and stable profits on a medium-to-long-term basis. The selection criteria of investment assets is based on the composition of investment assets in the portfolio and on consideration of a quantitative proportion of the office stock located in the various regions of Japan.

Area Diversification

The investment strategy of NBF divides the investment area into three areas consisting of Tokyo CBDs, Other Greater Tokyo and Other Cities in such manner that 70% or greater of total investment assets (Real Estate, etc.) are allocated to Tokyo CBDs and Other Greater Tokyo and 30% or less to Other Cities. The purpose of this area diversification is to mitigate cash flow risks such as earthquakes, risk of vacancies and so forth ("Investment Objectives and Policies," Articles of Incorporation).

| Area | Specific Area | Area Analysis | Incorporation Ratio |
|---------------------------|--|--|------------------------|
| Tokyo CBDs | 23 wards of Tokyo of which, central 5 wards (Chiyoda-ku, Chuo-ku,Minato-ku, Shinjuku-ku, Shibuya-ku) | Relatively high rent levels and low vacancy rates compared to Other Cities; also, relatively large market scale (both leasing and purchase/disposition) with high growth rates. Relatively low NOI yields. Relatively high liquidity at the time of disposition. | 70% or greater |
| Other Greater Tokyo | Tokyo Metropolis (excluding 23 wards of Tokyo) and 6 prefec- tures (Kanagawa, Chiba,Saitama,Ibaraki, Gunma and Tochigi) | Basic characteristics are between those of Tokyo CBDs and Other Cities. | |
| Other Cities | Major cities in prefec- tures excluding the above prefectures | Relatively low rent levels and high vacancy rates compared to Tokyo CBDs. also, relatively small market scale (both leasing and purchase/disposition) with low growth rates. Relatively high NOI yields. Relatively low liquidity at the time of disposition. | 30% or less |

Note: Due to unforeseeable events such as, extreme fluctuations in market trends, financial trends, real estate market trends and so forth, it may not always be possible to operate in accordance with each of the above criteria.

(2) Acquisition Strategy

a) Ratio of Real Estate Assets

NBF will maintain a ratio of 75% or more with respect to the "Designated Real Estate Ratio" ("Investment Objectives and Policies," Articles of Incorporation). As of June 30, 2017, NBF satisfied the criteria. The "Designated Real Estate Ratio" means the ratio of the total amount of Designated Real Estate to the total amount of Designated Assets owned by NBF.

b) Due Diligence

When investing in office properties, selections will be made through comprehensive research and analysis based on the forecast investment yields resulting from the acquisition costs and their anticipated profits, future prospects and stability of the area of location, availability of measures responding to risks of deterioration and obsolescence, insurability and so forth of the relevant office properties (or Beneficiary Certificates backed by such office properties) ("Investment Objectives and

Note: Designated Real Estate includes real estate, real estate leasehold rights, superficies and beneficiary certificates backed by real estate, land leasehold rights and superficies (as designated under Article 83.4.3.1 of the Special Taxation Measures Law of Japan).

Policies," Articles of Incorporation). The details of the relevant criteria are set forth in the following table.

Though such consideration will involve the study of the criteria included in the following table, it is possible that when NBF acquires or intends to acquire operating assets, not all of the following criteria will be satisfied.

| Item | Points to be reviewed |
|--|---|
| Scale of building | Exclusive floor area (overall exclusive floor area in the concerned property) and exclusive floor area on a standard floor (exclusive floor area per floor). |
| | Desired total exclusive floor area is 1,650m² (approximately 500 tsubo) or more. |
| | Exclusive floor area on a standard floor is 330m² (approximately 100 tsubo) or more. |
| Construction type and specifications of facilities | Building design and floor plan suitable for leas- ing, with divisibility,adequate ceiling height, elec- trical service, HVAC equipment, etc. |
| Earthquake resistance | Comply with new earthquake standards (meaning standards based on the Building Standards Act revised in 1981) or secure performance equivalent to or above that level (obtaining structure rating/ structure evaluation (rating/evaluation on building structure conducted by The Building Center of Japan based on the Building Standards Act), etc.) |
| Measures regarding status of legal title | In cases such as co-ownership, condominium interest ownership, a building erected on leased land, etc. where NBF will not obtain complete ownership of a building, the following matters are appropriately treated. |
| | Measures to protect security deposits, mea- sures to complement its ability to bear renova- tion costs. |
| | Appropriate measures regarding demands for division of co-ownership interests or the dispo- sition of a co-owner's interest, etc. |
| Tenancy characteristics | Acceptable creditworthiness of tenants, purposes of use by tenants, configuration, and condition of collectibility of rents etc. |
| Environmental; condition of land, etc. | No use of harmful substances such as asbestos or existence of measures to respond to such. Soil contamination conditions comply with envi- ronmental standards, etc. |

c) Uncompleted or Unleasable Properties

In principle, NBF acquires Real Estate, etc. which are leased/leasable assets at the time of closing. NBF may acquire a property which is not yet leasable at the time of closing based on consideration of the impact on NBF's asset management activities after taking into account the investment amount, the date of completion or of becoming leasable, estimated revenue and so forth, provided, however, that the contract amount of any such unleasable asset combined with the total contract amount of previously acquired unleasable assets (but excluding unleasable assets which thereafter become operational) will not exceed 10% of the total assets indicated on the most recent balance sheet of NBF. For this purpose, "leased/leasable assets" shall mean property with respect to which the construction of the building has been completed and such building is leased or leasable. Properties which are owned by NBF and have become operational at some point shall be deemed "leasable" thereafter (including such cases as reconstruction or large-scale renovation of a building) ("Investment Objectives and Policies," Articles of Incorporation).

(3) Management and Disposition Policies

Regarding acquired Real Estate, etc., the goal is to obtain steady growth of operating profits on a medium-to-long-term basis by planning to maintain and improve asset value and competitive ability through investment in facilities and by expanding income (increasing rents, etc., increasing occupancy rates, extending the term of leases and rendering

them more stable, etc.) and reducing property-related expenses. NBF will, in principle, for the purpose of assuring stable income on a medium-to-long-term basis, lease out all Real Estate, etc. included in operating assets (including installation of parking lots, billboards, etc.). When conducting such leasing, security deposits, etc. and other similar monies may be received and said monies will be managed in accordance with the requirements of the Articles of Incorporation ("Investment Objectives and Policies," Articles of Incorporation).

NBF is entitled to establish reserves for long-term renovations required to maintain and enhance the value of operating properties, reserves for payables, reserves for cash distributions and any other similar reserves, etc. (Article 14.1 (2) of the Articles of Incorporation).

a) Reserves for Long-Term Renovations

From the reserves set forth above, a portion corresponding to renovations, repairs and tenant improvements will be determined based on renovation plans for each building.

b) Measures to Avoid Reductions and Fluctuations in Operating Income

In order to avoid large-scale reductions and fluctuations in operating income due to fire damage, withdrawal of tenants and so forth, efforts, such as area diversification and obtaining adequate fire and casualty insurance, etc., will be exerted.

c) Disposition

In disposing of individual operating properties, selections will be made through comprehensive research and analysis based on the forecasted income, actual and predicted fluctuations in asset value, future prospects and stability of the area of location, risks of deterioration and obsolescence of real estate and predicted costs thereof as well as the composition of the portfolio, etc. Sell/hold studies will be periodically undertaken with respect to all operating properties ("Investment Objectives and Policies," Articles of Incorporation).

(4) Financial Policies

Concerning fund procurement, methods are comprehensively judged by taking into consideration status of cash on hand, market environment concerning respective fund procurement method, impact on distribution per unit, profitability enhancement effect through leveraging, level of leverage after fund procurement and other factors in order to enhance profitability of NBF.

Furthermore, the ratio of outstanding interest-bearing debts (total amount of outstanding borrowings and outstanding issues of NBF bonds) to the total amount of assets of NBF (loan-to-value ratio) shall be mainly used as an index for appropriately controlling the leverage level, and thus leverage is controlled conservatively by taking asset management stability into consideration.

a) Equity Financing

NBF issues new units after taking into consideration the amount and period of funds required for its operation such as undertaking acquisition and renovation and so forth of assets, as well as for the repayment of debts (including repayments of security deposits, borrowings and redemption of NBF bonds), trends of the J-REIT market, NBF unit price and capital market, along with impact on distribution per unit and other factors.

b) Debt Financing

NBF borrows funds (including use of the call market) and issues bonds (including short-term investment corporation bonds, the same applies hereunder) in order to undertake acquisition and renovation and so forth of assets, payment of distributions and to provide funds required for its operation as well as for the repayment of debts (including repayments of security deposits, borrowings and redemption of NBF bonds) ("Investment Objectives and Policies," Articles of Incorporation). Furthermore, NBF raises capital mainly through long-term liabilities with fixed interest rates and pays attention on dispersing repayment dates in order to prepare for turmoil in the financial market and to contribute to asset management stability. Borrowings are limited to those from Qualified Institutional Investors (Act on Special Measures Concerning Taxation Article 67-15, hereinafter referred to as "Special Provisions for Taxation on Investment Corporation") as specified in the Financial Instruments and Exchange Law of Japan, in case capital is borrowed. Further, the limit on all such borrowings and issuance of NBF bonds shall be ¥1,000,000 million, respectively and the sum total shall not exceed ¥1,000,000 million. When undertaking borrowings or when issuing NBF bonds, NBF may provide operating assets as collateral (Article 15 of the Articles of Incorporation).

c) Loan-to-Value Ratio

The loan-to-value ratio is envisioned to be limited to 56%, but may temporarily exceed 56% when acquiring certain assets, etc. (stipulations established by the Asset Management Company).

d) Derivative Transactions

NBF may invest rights in derivative transactions solely to hedge against risks, including risks of fluctuation in interest rates for debt, as set out in Article 2.20 of the Financial Instruments and Exchange Law of Japan ("Investment Objectives and Policies," Articles of Incorporation).

(5) Disclosure Policy

NBF's policy on disclosure is to earn recognition from society by showing itself to be an open and transparent investment company. It also works at all times to engender an environment in which it can disseminate fair and unbiased information to all its investors without delay. In addition to conducting disclosure in the style required by the Investment Trust and Investment Corporation Law of Japan, the Financial Instruments and Exchange Law of Japan, the Tokyo Stock Exchange, the Investment Trust Association and other laws and organizations, NBF also voluntarily discloses information it deems necessary for investor decision-making.

a) Appraisal Value, etc.

In the event that NBF undertakes asset valuation for the purpose of disclosure in Performance Information Reports, etc. using methods and

standards different from those it has set forth, (a) the disclosure value to be used for real estate, real estate leasehold rights and superficies will, in principle, be the appraised valuation provided by a certified real estate appraiser, and (b) the disclosure value to be used for beneficiary certificates, equity interests of *tokumei kumiai* and equity interests of partnerships for which respective assets are real estate, real estate leasehold rights or superficies will be the calculated value of equity interests of each based on the value of their respective assets as determined in (a) plus the fair value of any financial assets as determined in conformity with generally accepted accounting principles, less trust and total *tokumei kumiai* liabilities (Articles of Incorporation).

The appraisal value of property with respect to the period commencing on the acquisition thereof and ending on the date of disclosure of such value with respect to the next following closure of NBF's accounting term shall be the acquisition price of the said property (excluding miscellaneous acquisition costs, fixed assets tax, cityplanning tax and consumption tax) as stated in the sale and purchase contract, etc. for the said property.

Investment Objectives of NBF

Investment Restrictions in Articles of Incorporation

The Investment Objectives of NBF specified in the Articles of Incorporation are as follows. Please also refer to "B. Investment Strategy" of "Investment Policies of NBF" herein.

A. Principal Investment Objectives among Designated Assets

NBF will principally invest in the bellow-listed Designated Assets with the objective of achieving steady growth of its assets under management and securing stable profits from the Managed Assets.

- (1) Real estate, real estate leasehold interests and superficies
- (2) Beneficiary Certificates backed by real estate, real estate leasehold rights and superficies, including inclusive trusts consisting of funds appurtenant to real estate
- (3) Tokumei kumiai ownership interests as defined by Article 535 of the Commercial Code of Japan (provided, however, that this is limited to

those the assets of which are primarily invested and Managed Assets principally referred to in paragraphs (1) and (2) above)

- (4) Equity interests in partnerships as defined by Article 667 of the Civil Code of Japan (limited to leased, operating and managed partnership assets primarily referred to in paragraphs (1) and (2) above that are specified in Article 2.2.5 of the Financial Instruments and Exchange Law of Japan)
- (5) Preferred Investment Certificates of Special Purpose Companies (meaning those specified in Article 2.1.8 of the Financial Instruments and Exchange Law of Japan, provided, however, that this is limited to those the assets of which are primarily invested and Managed Assets principally referred to in paragraphs (1) and (2) above)
- (6) Special Purpose Beneficiary Certificates (meaning those specified in Article 2.1.13 of the Financial Instruments and Exchange Law of Japan, provided, however, that this is limited to those the assets of which are primarily invested and Managed Assets principally referred to in paragraphs (1) and (2) above)
- (7) Beneficiary Certificates of investment trusts (meaning those specified in Article 2.1.10 of the Financial Instruments and Exchange Law of Japan, provided, however, that this is limited to those the assets of which are primarily invested and Managed Assets principally referred to in paragraphs (1) and (2) above)
- (8) Investment Securities (meaning those specified in Article 2.1.11 of the Financial Instruments and Exchange Law of Japan, provided, however, that this is limited to those the assets of which are primarily invested and Managed Assets principally referred to in paragraphs (1) and (2) above)
- (9) Beneficiary Certificates of Money Trust (limited to those the trust assets of which are primarily invested and Managed Assets referred to in paragraph (1), (3) or (4) above, provided, however, that those that are deemed securities are excluded)

B. Other Investment Objectives among Designated Assets

NBF may, in the course of efficiently managing funds or in other cases as necessary, invest in the following Designated Assets.

(1) Bank deposits

- (2) Certificates of deposit issued by Japanese legal entities
- (3) Call loans
- (4) Japanese government bonds, notes and bills (meaning those specified in Article 2.1.1 of the Financial Instruments and Exchange Law of Japan)
- (5) Regional treasury bonds, notes and bills (meaning those specified in Article 2.1.2 of the Financial Instruments and Exchange Law of Japan)
- (6) Commercial paper (meaning that specified in Article 2.1.15 of the Financial Instruments and Exchange Law of Japan)
- (7) Designated bonds of Special Purpose Companies (meaning those specified in Article 2.1.4 of the Financial Instruments and Exchange Law of Japan, provided, however, that this is limited to asset-backed securities principally referred to in paragraphs (1) and (2) of section A above)
- (8) Monetary claims (limited to those claims that are deemed Designated Assets under the Investment Trust Law of Japan other than those referred to in section A and above)
- (9) Securities (other than those listed in section A and above)
- (10) Rights to financial derivative transactions (limited to those specified in Article 2.20 of the Financial Instruments and Exchange Law of Japan)
- (11) Renewable energy power generation facilities (meaning those specified in Article 3.11 of the Order for Enforcement of the Investment Trust Act (Cabinet Order No. 480 of 2000, including amendments thereto)

C. Assets Other than Designated Assets

NBF may, in the course of efficiently managing funds or in other cases as necessary, invest in the following assets.

- Equity interests of partnerships, excluding assets in section A, paragraph (4)
- (2) Easements
- (3) Trademark rights
- (4) Copyrights
- (5) Chattels
- (6) Emission credits (including emission credits for greenhouse gases) or other similar carbon dioxide equivalent quotas based on the Act on Promotion of Global Warming Countermeasures of Japan (Act No. 117 of 1998, including subsequent revisions)

- (7) Requisite ancillary rights to Designated Assets referred to in section A
- D. In the event that securities with "rights to be indicated on securities" as specified in Article 2.2 of the Financial Instruments and Exchange Law of Japan are not issued, such rights shall be deemed securities to which sections A through C above are applicable.

Distribution Policies of NBF

A. Distributions of Profits

NBF will, in principle, effect distributions in accordance with the following policies (Article 14.1 of the Articles of Incorporation).

(1) NBF's earnings available for distributions are based on accounting of profits prepared in accordance with the Investment Trust Law and in conformity with generally accepted accounting principles in Japan.

The distributable amount which results from operation of managed assets of NBF (hereinafter, "Distributable Amount") shall be the amount of profit (the amount of net assets on the balance sheet less the amount of unitholders' capital and capital surplus reserves) calculated on each closing date.

(2) The amount of cash distributions will be determined by NBF, such amount being in excess of 90% of earnings available for dividends of NBF set forth in the Special Provisions for Taxation on Investment Corporation in Article of the Special Taxation Measures Law of Japan (hereinafter "Distributable Earnings"), provided, however, that the maximum amount of distributions will be the Distributable Amount. NBF has the right to allow for long-term reserve for renovations, reserve for payables, reserve for cash distributions, reserve for advanced depreciation, retained earnings for temporary difference adjustment and other reserves and allowances similar thereto which are deemed necessary for maintaining or enhancing the assets of NBF.

(3) Earnings retained and not allocated to cash distributions or otherwise available for distribution as of the closing date will be managed in accordance with "Investment Objectives and Policies" in the Articles of Incorporation.

B. Distribution in Excess of Earnings

NBF is entitled to make cash distributions in excess of the Distributable Amount in the following cases, provided, however, that the maximum amount of such distributions will be the amount set forth in the rules of the Investment Trusts Association of Japan (Article 14.2 of the Articles of Incorporation).

(1) If NBF determines it appropriate considering trends in macroeconomic environments, real estate markets and leasing markets as well as its portfolio, financial and other status.

(2) If NBF utilizes retained earnings for temporary difference adjustment, etc. at the amount determined by NBF for reducing its tax burden.

As for distribution in excess of earnings, NBF may make distributions in excess of earnings in association with the distribution policies above when distribution in excess of earning is deemed necessary by the Board of Directors of NBF with the purpose of fulfilling requirement of inclusion in deductible expenses, etc.

C. Method of Distributions

Distributions falling under either A or B above will be made in cash, in principle, within three months from the closing date, to such unitholders or registered pledgees as are listed or recorded in the latest Unitholder Registry as of the closing date, in proportion to the number of units owned by or pledged to them (Article 14.3 of the Articles of Incorporation).

D. Prescription for Cash Distributions, etc.

NBF will be discharged from the obligation to pay distributions specified in A and B above of profits after a lapse of three calendar years from the date of commencing payment. Interest will not accrue on unpaid distributions (Article 14.4 of the Articles of Incorporation).

Investment Restrictions

A. Investment Restrictions in Articles of Incorporation

The investment restrictions specified in the Articles of Incorporation and the asset management guidelines applicable to NBF. Please also refer to "Investment Policies of NBF, B. Investment Strategy" herein.

(1) Investment Location and Currencies

NBF will invest neither in real estate located outside of Japan nor in assets denominated in non-Japanese currencies ("Investment Objectives and Policies," Articles of Incorporation).

(2) Borrowing

See "Investment Policies of NBF, B. Investment Strategy, (4) Financial Policies."

(3) Concentration of Investment

There is no limitation on concentration of investment. See "Investment Policies of NBF, B. Investment Strategy, (1) Strategy for Creation of the Portfolio."

(4) Investment Objectives

NBF does not invest aggressively in the Monetary Claims and Securities referred to in "Investment Objectives, B. Other Investment Objectives among Designated Assets." Rather, NBF takes into account their stability and liquidity based on the extent of their relationship with Designated Assets referred to in "Investment Objectives, A. Principal Investment Objectives among Designated Assets." NBF invests in rights to financial derivatives transactions solely to hedge against risks, including risks of fluctuation in interest rates for debt ("Investment Objectives and Policies," Articles of Incorporation).

Moreover, investment in other funds (investment securities or Beneficiary Certificates) is limited mainly to those the assets of which are referred to in "Investment Objectives of NBF, A. Principal Investment Objectives among Designated Assets," paragraphs (1) and (2).

The real estate held by such funds may not include any real estate located outside of Japan (Articles of Incorporation).

(5) Compliance with Laws and Regulations

The Managed Assets of NBF will be managed in compliance with the Financial Instruments and Exchange Law of Japan and related regulations, the rules stipulated by the Investment Trusts Association (as amended), as well as "Investment Objectives and Policies" of the Articles of Incorporation.

B. Compliance with the Financial Instruments and Exchange Law and the Investment Trust Law of Japan

NBF is subject to restrictions on investment under the Financial Instruments and Exchange Law and the investment Trust Law of Japan. Main restrictions are as follows.

(1) Pursuant to Article 198.1 of the Investment Trust Law of Japan, a registered investment corporation must entrust business related to asset management to an asset management company registered as a financial instrument firm, but an asset management company is prohibited from performing certain acts related to the business of managing the assets of said investment corporation. As a result, an investment corporation is subject to certain investment restrictions (all references in parentheses below are to the provisions of the Financial Instruments and Exchange Law of Japan, except where stated otherwise) besides restrictions applied to a registered investment corporation. NBF will naturally comply with such investment restrictions, a general overview of which follows.

a) Internal Transactions (§ 42.2.1)

Transactions between an asset management company and its directors or officers are prohibited except for certain cases specified in Article 128 of the government ordinance regarding the Financial Instruments and Exchange Law that are considered unlikely to result in failure to protect the interests of unitholders, damage fair transactions or discredit the financial instruments business.

b) Reciprocal Transactions with Managed Assets (§ 42.2.2)

Transactions between asset management companies of investment corporation assets are prohibited except for certain cases specified in the provisions of the government ordinance regarding the Financial Instruments and Exchange Law of Japan that are considered unlikely to result in failure to protect the interests of unitholders, damage fair transactions or discredit the financial instruments business.

c) Transactions for the Benefit of Third Parties (§ 42.2.3)

An asset management company may not undertake transactions in certain financial instruments, indices or options based on fluctuations in the price, index, value, or amount of consideration related to transactions in the assets of an investment corporation, without a legally valid reason, with the objective of benefiting a third party other than NBF or said investment.

d) Transactions Harmful to the Interests of NBF (§ 42.2.4)

An asset management company may not undertake transactions that are other than upon normal terms and conditions for such transactions, and further, such transactions upon said conditions would be harmful to the interests of the investment.

e) Other Transactions Defined by Cabinet Office Ordinances

In addition to the above, the following activities are prohibited (§42.2.7 of the Financial Instruments and Exchange Law, Cabinet Office Ordinance §130).

- Transactions among the auditors, officers and employees of an asset management company
- Transactions for the benefit of the investment management company or third parties that would be harmful to the interests of the investment corporation
- (iii) Transactions for the benefit of third parties that are not necessary according to investment management policies, the financial condition of assets under management, or market conditions
- (iv) Asset management that introduces unfair restrictions or other limitations from external entities
- The sale or purchase of investment securities, or similar transactions, with the objective of unfairly inflating transaction amounts or artificially inflating prices
- (vi) Transactions between third parties and their agents (excluding specific transactions to which rights holders have agreed pursuant to advance explanation of the rationale for the transaction)
- (vii) When entities as specified below engage in underwriting investment securities or other transactions, requested tenders or acquisitions of

investment securities when the subject investment securities to be acquired by or the amount subscribed under the tender agreement by the said underwriter differ from the planned amounts

- (a) foreign entities including corporations for their own account (as stipulated by Cabinet Office Ordinance §126.3)
- (b) entities that hold more than 50/100 of the total amount of investment securities representing underlying managed assets issued in the two most recent fiscal years, as defined by §2.8.1-3, §2.8.8 and §2.8.9 of the Financial Instruments and Exchange Law (limited to investment securities that give holders rights in the said managed assets and such rights)
- (viii) Other activities prohibited by Cabinet Office Ordinance 130

(2) Limitation on Acquisition of the Same Issue of Units (§ 194 of the Investment Trust Law)

An investment corporation may not acquire the same units issued by a corporation in excess of 50/100 of total number of said issued and outstanding units.

(3) Restriction on Acquisition of Own Units and Acceptance of Pledge (§ 80.1 of the Investment Trust Law)

An investment corporation may not acquire units issued by itself, or accept them for the purpose of pledge, unless it acquires units issued by itself in the following cases:

- when acquired from another investment corporation as the surviving entity of a merger;
- when purchasing units pursuant to the provisions of the Investment Trust Law of Japan; or
- when purchasing units pursuant to a government ordinance regarding the Investment Trust Law of Japan.

(4) Restriction on Acquisition of Parent Corporation's Units by Subsidiary Corporation (§ 81.1.2)

An investment corporation (subsidiary), a majority of the units of which is owned by another investment corporation (parent), may not acquire the units of such parent investment corporation except in the following cases:

- when acquired from another investment corporation as the surviving entity of a merger; or
- when purchasing units pursuant to a government ordinance regarding the Investment Trust Law of Japan.

C. Other Restrictions

Subscription and Margin Trading of Securities

Pursuant to the guidelines set by its asset management company, NBF may not subscribe to, or conduct margin trading of, securities.

Summary of Selected Financial Data

| | | 32nd Period from January 1, 2017 to June 30, 2017 | 31st Period from July 1, 2016 to December 31, 2016 | 30th Period from January 1, 2016 to June 30, 2016 | 32nd Period from January 1, 2017 to June 30, 2017 |
|---|----------------------|--|---|--|--|
| | | | | | U.S. dollars in |
| | | | | | thousands except |
| | | Yen in millions, exc | ept per unit data or where | e otherwise indicated | per unit data |
| | | | | | (Note 1) |
| Operating revenues | Note 2 | ¥ 36,410 | ¥ 35,849 | ¥ 35,671 | \$323,930 |
| Revenues from property leasing | | 36,190 | 35,849 | 34,719 | 321,973 |
| Gains on sales of investment properties | | 220 | - | 952 | 1,957 |
| Operating expenses | | 21,296 | 21,245 | 20,660 | 189,465 |
| Rental expenses | | 19,747 | 19,743 | 19,155 | 175,685 |
| Ordinary income | | 13,111 | 12,521 | 12,809 | 116,642 |
| Net income | (a) | 13,110 | 12,520 | 12,808 | 116,635 |
| Funds from operations | Note 3 | 20,137 | 19,690 | 18,931 | 179,156 |
| Net operating income from property leasing activities | Note 3 | 23,690 | 23,276 | 22,639 | 210,766 |
| Total amount of cash distribution | (b) | 12,890 | 12,520 | 11,857 | 114,681 |
| Depreciation and amortization | | 7,248 | 7,170 | 7,075 | 64,480 |
| Capital expenditures | | 3,229 | 2,220 | 2,232 | 28,725 |
| Total assets | (c) | 1,023,901 | 1,030,435 | 1,029,045 | 9,109,438 |
| Interest-bearing debt | | 425,250 | 431,625 | 433,000 | 3,783,363 |
| Net assets | (d) | 537,003 | 536,413 | 535,749 | 4,777,605 |
| Total number of units issued (Units) | (e) | 1,412,000 | 1,412,000 | 1,412,000 | |
| Net assets per unit (Yen/\$) | (d) / (e) | 380,314 | 379,896 | 379,425 | 3,384 |
| Distribution per unit (Yen/\$) | (b) / (e) | 9,129 | 8,867 | 8,397 | 81 |
| Funds from operations per unit (Yen/\$) | Note 3 | 14,261 | 13,945 | 13,407 | 127 |
| ROA | Note 3 | 1.3% | 1.2% | 1.3% | |
| (Annual rate) | | (2.6%) | (2.4%) | (2.5%) | |
| ROE | Note 3 | 2.4% | 2.3% | 2.4% | |
| (Annual rate) | | (4.9%) | (4.7%) | (4.8%) | |
| Loan to value (LTV) | Note 3 | 41.5% | 41.9% | 42.1% | |
| Capital ratio | (d) / (c) | 52.4% | 52.1% | 52.1% | |
| Payout ratio | (b) / (a), Note 4 | 98.3% | 99.9% | 92.5% | |
| Number of days | | 181 | 184 | 182 | |
| Number of investment properties | Note 5 | 74 | 75 | 73 | |
| Number of tenants | Note 5 | 1,590 | 1,614 | 1,583 | |
| Total rentable area (m ²) | | 1,094,812 | 1,098,022 | 1,083,893 | |
| Occupancy rate (Average) | Note 5 | 98.7% | 98.2% | 97.9% | |

Notes: 1. U.S. dollar amounts are translated from yen, for convenience only, at the rate of ¥112.4 = U.S. \$1.00, the approximate exchange rate on June 30, 2017.

2. Operating revenues do not include consumption tax.

3. All valuations are calculated through the following formulas. The figures in parentheses after ROA and ROE are annualized based on the six-month figures for the period.

Funds from operations: Net income (excluding Gains on sales of investment properties) + Depreciation and amortization Net operating income from property leasing activities: (Revenue from property leasing – Rental expenses) + Depreciation and amortization

Funds from operations per unit: (Net income (excluding Gains on sales of investment properties) + Depreciation and amortization) / Weighted average number of units issued and outstanding during the period

ROA: Ordinary income / (Initial total assets + Total assets at end of period) ÷ 2

ROE: Net income / (Initial net assets + Net assets at end of period) ÷ 2

LTV: Interest-bearing debt / Total assets

4. Payout ratio figures are calculated to one decimal place only.

5. Number of investment properties means units generally perceived to be one office building. Number of tenants means gross number of tenants by building. Occupancy rate, end-tenant basis, is the ratio of gross leased area to total rentable area at the end of the period.

Management's Discussion and Analysis

1. Distribution for the Current Period

Distribution per unit for the current period was ¥9,129. NBF expects to distribute almost all retained earnings at the current period end remaining after deducting the amount appropriated to the reserve for advanced depreciation of replacing specified assets as stipulated in Article 65-7 of the Act on Special Measures Concerning Taxation to be eligible for special tax treatment (Article 67-15 of the Act on Special Measures Concerning Taxation) that allows NBF to deduct its cash dividends of profits from taxable income.

| | For the six months ended June 30, 2017 | For the six months ended December 31, 2016 | For the six months ended June 30, 2016 | | |
|---|--|--|--|--|--|
| | (Yen in thousands, except per unit amounts) | | | | |
| Retained earnings | ¥13,110,702 | ¥12,521,124 | ¥12,809,073 | | |
| Undistributed earnings | 572 | 920 | 663 | | |
| Reserve for advanced depreciation | 219,981 | _ | 951,846 | | |
| Total cash distribution | 12,890,148 | 12,520,204 | 11,856,564 | | |
| (Cash distribution per unit) | 9,129 | 8,867 | 8,397 | | |
| Distribution of accumulated earnings | 12,890,148 | 12,520,204 | 11,856,564 | | |
| (Distribution of accumulated earnings per unit) | 9,129 | 8,867 | 8,397 | | |
| Cash distribution in excess of accumulated earnings | — | — | — | | |
| (Per unit) | — | | | | |

Notes:

1. Above cash distributions were paid after the period end.

2. Changes in Assets, Liabilities and Net Assets

Assets

As of June 30, 2017, total assets decreased by ¥6,534 million to ¥1,023,901 million compared with

December 31, 2016. Return on average total assets (ROA) for the six months ended June 30, 2017 increased to

1.3 percent from 1.2 percent for the previous six-month period.

Current assets decreased by ± 620 million to $\pm 12,516$ million compared with December 31, 2016. Investment properties decreased by $\pm 5,534$ million to $\pm 1,004,660$ million compared with December 31, 2016.

Liabilities

Current liabilities increased by ¥12,385 million to ¥82,207 million compared with December 31, 2016,

primarily because of an increase in long-term debt due within one year compared with December 31, 2016.

Long-term debt decreased by ¥19,375 million to ¥354,500 million compared with December 31, 2016.

As a result, total interest-bearing liabilities decreased by ¥6,375 million to ¥425,250 million compared with

December 31, 2016. The ratio of long-term debt (for which the redemption period at the time of contract or issuance is more than one year) to total interest-bearing liabilities decreased 97.2 percent as of June 30, 2017 from 98.4 percent as of December 31, 2016.

The loan-to-value ratio, calculated as the ratio of interest-bearing liabilities to total assets, decreased 41.5 percent as of June 30, 2017 from 41.9 percent as of December 31, 2016.

Net assets

Net assets increased by ¥590 million to ¥537,003 million compared with December 31, 2016.

3. Funding

Balance of Paid-in Capital

NBF was established on March 16, 2001 with initial paid-in capital of ¥100 million. NBF began investing activities in May 2001 after ¥98,800 million was raised through private placements. As of June 30, 2017, NBF had issued 1,412,000 units out of 4,000,000 total authorized units. NBF's units were listed on the J-REIT section of the Tokyo Stock Exchange in September 2001 upon the completion of a public offering. As the Investment Trust Law of Japan does not contain any provision for the issue of more than one class of units, NBF's units comprise the sole class of units authorized and issued by NBF.

| Issue date | Remarks | Units issued and outstanding | | Paid-in capital | | Notes |
|-------------------|------------------------------|------------------------------|---------|-------------------|---------|---------|
| issue unte | | Increase | Balance | Increase | Balance | 110105 |
| | | (units) | | (Yen in millions) | | |
| March 16, 2001 | Initial capital (private) | 200 | 200 | ¥ 100 | ¥ 100 | Note 1 |
| May 23, 2001 | Private placement | 197,600 | 197,800 | 98,800 | 98,900 | Note 2 |
| September 8, 2001 | Public offering | 82,900 | 280,700 | 49,999 | 148,899 | Note 3 |
| July 14, 2004 | Public offering | 80,000 | 360,700 | 58,838 | 207,737 | Note 4 |
| August 11, 2004 | Third party allocation | 4,000 | 364,700 | 2,942 | 210,679 | Note 5 |
| August 10, 2005 | Public offering | 58,000 | 422,700 | 51,491 | 262,170 | Note 6 |
| March 16, 2006 | Public offering | 80,000 | 502,700 | 79,040 | 341,210 | Note 7 |
| March 29, 2006 | Third party allocation | 5,300 | 508,000 | 5,236 | 346,446 | Note 8 |
| February 4, 2008 | Public offering | 31,800 | 539,800 | 37,159 | 383,605 | Note 9 |
| March 4, 2008 | Third party allocation | 2,200 | 542,000 | 2,571 | 386,176 | Note 10 |
| January 26, 2011 | Public offering | 34,000 | 576,000 | 26,957 | 413,133 | Note 11 |
| February 22, 2011 | Third party allocation | 2,500 | 578,500 | 1,982 | 415,115 | Note 12 |
| January 25, 2012 | Public offering | 30,000 | 608,500 | 18,172 | 433,287 | Note 13 |
| February 21, 2012 | Third party allocation | 4,500 | 613,000 | 2,726 | 436,013 | Note 14 |
| January 23, 2013 | Public offering | 74,000 | 687,000 | 63,973 | 499,986 | Note 15 |

| January 31, 2013 | Third party allocation | 5,000 | 692,000 | 4,323 | 504,309 | Note 16 |
|------------------|------------------------|---------|-----------|--------|---------|---------|
| January 1, 2014 | Unit split | 692,000 | 1,384,000 | _ | 504,309 | Note 17 |
| March 19, 2014 | Public offering | 26,500 | 1,410,500 | 14,022 | 518,331 | Note 18 |
| March 28, 2014 | Third party allocation | 1,500 | 1,412,000 | 794 | 519,125 | Note 19 |

Notes: 1. NBF was established with initial capital of ¥500,000 per unit.

- 2. Follow-on private offering at ¥500,000 per unit to raise funds for acquisition of 22 properties.
- 3. Public offering of new units for ¥625,000 per unit (excluding underwriting fee: ¥603,125) to repay debt and to fund property acquisition.
- 4. Public offering of new units for ¥759,500 per unit (excluding underwriting fee: ¥735,475) to repay debt, etc.
- Additional issue of new units (third party allocation) for ¥735,475 per unit undertaken pursuant to the public offering in Note 4.
- Public offering of new units for ¥916,300 per unit (excluding underwriting fee: ¥887,782) to repay debt and to fund property acquisition.
- 7. Public offering of new units for ¥1,019,200 per unit (excluding underwriting fee: ¥988,000) to repay debt and to fund property acquisition.
- Additional issue of new units (third party allocation) for ¥988,000 per unit undertaken pursuant to the public offering in Note 7.
- 9. Public offering of new units for ¥1,205,400 per unit (excluding underwriting fee: ¥1,168,500) to repay debt and to fund property acquisition.
- Additional issue of new units (third party allocation) for ¥1,168,500 per unit undertaken pursuant to the public offering in Note 9.
- 11. Public offering of new units for ¥818,025 per unit (excluding underwriting fee: ¥792,855) to repay debt and to fund property acquisition.
- Additional issue of new units (third party allocation) for ¥792,855 per unit undertaken pursuant to the public offering in Note 11.
- 13. Public offering of new units for ¥624,975 per unit (excluding underwriting fee: ¥605,745) to repay debt and to fund property acquisition.
- Additional issue of new units (third party allocation) for ¥605,745 per unit undertaken pursuant to the public offering in Note 13.
- 15. Public offering of new units for ¥891,800 per unit (excluding underwriting fee: ¥864,500) to repay debt and to fund property acquisition.
- Additional issue of new units (third party allocation) for ¥864,500 per unit undertaken pursuant to the public offering in Note 15.
- 17. Effective January 1, 2014, NBF implemented a 2-for-1 unit split of its investment units.
- Public offering of new units for ¥545,860 per unit (excluding underwriting fee: ¥529,150) to repay debt and to fund property acquisition.
- Additional issue of new units (third party allocation) for ¥529,150 per unit undertaken pursuant to the public offering in Note 18.

Market Price of Units

High/Low (closing price) of units on the TSE:

| | For the six months ended | For the six months ended | For the six months ended |
|------|--------------------------|--------------------------|--------------------------|
| | June 30, 2017 | December 31, 2016 | June 30, 2016 |
| | | (Yen) | |
| High | ¥655,000 | ¥658,000 | ¥701,000 |
| Low | 574,000 | 591,000 | 554,000 |

Borrowings

Borrowings from financial institutions as of June 30, 2017 are shown below.

Short-term loans

| Lender | Balance | Average interest rate (%) | Due on (Note 1) | Repayment method | Use of funds | Notes |
|-------------------------------------|-------------------|---------------------------------|-----------------|---------------------|-----------------|-------------------------------|
| | (Yen in millions) | | | | | |
| Sumitomo Mitsui Trust Bank, Limited | ¥4,000 | 0.05000% | July 12, 2017 | | | |
| Shinkin Central Bank | 3,000 | 0.05000% | July 12, 2017 | D | | Unsecured |
| Resona Bank, Limited. | 2,000 | 0.05000% | July 12, 2017 | Bullet payment | (Note 4) | /unguaranteed /pari passu, |
| Mizuho Bank, Ltd. | 2,000 | 0.05000% | July 10, 2017 | F) | | See (Note 5) |
| The Yamanashi Chuo Bank, Ltd. | 1,000 | 0.05000% | July 12, 2017 | | | |
| Total short-term loans | ¥ 12,000 | | | | | |

Long-term loans

| Lender | Balance | Average interest rate (%) | Due on | Repayment method | Use of funds | Notes |
|--|---------------------------------------|---------------------------------|--------------------|---------------------|-----------------|---------------|
| | (Yen in millions) | | | | | |
| Development Bank of Japan Inc. | 10,000 | 1.82125% | September 27, 2017 | | | |
| | | | May 30, 2018 | | | |
| | 3,000 | 2.17000% | April 28, 2019 | (Note 2) | | |
| | 6,250 | 2.21000% | August 30, 2019 | (Note 3) | | |
| | 10,000 | 1.26375% | July 2, 2023 | | | |
| | 13,000 | 0.74750% | September 10, 2027 | | | |
| | 10,000 | 0.35750% | February 15, 2028 | | | |
| | 10,000 | 0.25630% | April 8, 2026 | | | |
| | 5,000 | 0.25000% | June 1, 2026 | | | |
| | 5,000 | 0.38750% | September 14, 2028 | | | |
| Mitsubishi UFJ Trust and Banking Corporation | 15,000 | | March 1, 2019 | | | Unsecured |
| | 15,000 | 0.78125% | July 31, 2020 | | (Note 4) | /unguaranteed |
| | 10,000 | 0.73125% | February 26, 2021 | Bullet | | /pari passu, |
| | 5,000 | | June 30, 2021 | payment | | See (Note 5) |
| | 3,000 | 0.07943% (Note 6) | July 31, 2019 | | | |
| | 7,000 | 0.35880% | June 1, 2028 | | | |
| Sumitomo Mitsui Trust Bank, Limited | | | June 1, 2018 | | | |
| | 10,000 | 1.13000% | December 30, 2019 | | | |
| | , | | March 5, 2021 | | | |
| | | | January 25, 2019 | | | |
| | 3,000 | 0.20250% | January 27, 2020 | | | |
| | 6,000 | 0.17000% | September 11, 2019 | | | |
| Sumitomo Mitsui Banking Corporation | | | December 30, 2022 | | | |
| | | | February 28, 2023 | | | |
| | · · · · · · · · · · · · · · · · · · · | | April 28, 2023 | | | |
| | 6,000 | 0.52375% | April 28, 2020 | | | |

| | 11,000 | 0.15000% (Note 6) | June 1, 2029 | | | |
|--|----------|---------------------------------------|---|---------|----------|---------------|
| | | | June 30, 2021 | | | |
| Mizuho Bank, Ltd. | 7,000 | 1.24750% | November 30, 2018 | | | |
| | | | February 28, 2022 | | | |
| | , | | July 29, 2022 | | | |
| Sumitomo Life Insurance Company | | | May 23, 2018 | | | |
| | | | July 19, 2017 July 16, 2021 | | | |
| | | | February 3, 2026 | | | |
| | | | May 22, 2026 | | | |
| The Bank of Tokyo-Mitsubishi UFJ, Ltd. | | | July 2, 2019 | | | |
| | | | February 28, 2020 | | | |
| Minite Treat & Dealine Co. 141 | | | May 29, 2020 | | | |
| Mizuho Trust & Banking Co., Ltd. | | | February 28, 2023 September 30, 2022 | | | |
| MITSUI LIFE INSURANCE COMPANY | | | February 13, 2020 | | | |
| LIMITED | | | March 29, 2019 | | | |
| | | | March 30, 2021 | | | |
| | | | November 1, 2022 | | | |
| | | | May 30, 2025 | | | |
| Shinkin Central Bank | | | December 13, 2023 | | | |
| onnikin Central Dafik | | | September 14, 2026 December 30, 2026 | | | |
| | | | June 1, 2027 | | | |
| THE BANK OF FUKUOKA, Ltd. | | | July 12, 2017 | | | |
| | 2,000 | 0.54875% | June 30, 2023 | | | |
| | | | May 31, 2024 | | | |
| L'anna L'fe Language Commune | | | June 30, 2022 | | | |
| Nippon Life Insurance Company | | | October 19, 2018 May 31, 2019 | | | |
| | | | September 30, 2022 | | | |
| The Norinchukin Bank | | | September 30, 2020 | | | |
| The Daishi Bank, Ltd. | | | April 27, 2018 | | | |
| | | | March 1, 2024 | | | |
| | | | June 28, 2024 | | | |
| Resona Bank, Limited. | 3,000 | | March 8, 2019 | | | |
| | 1,000 | 0.11000% (Note 6) | June 1, 2027 | | | |
| DAIDO LIFE INSURANCE COMPANY | 1.000 | · · · · · · · · · · · · · · · · · · · | March 29, 2019 | | | |
| | | | October 2, 2020 | | | |
| | 1,000 | 0.45625% | June 30, 2022 | | | |
| | | | September 11, 2023 | | | Unsecured |
| TAIYO LIFE INSURANCE COMPANY | | | July 2, 2021 | Bullet | | /unguaranteed |
| | | | May 29, 2020 | payment | (Note 4) | /pari passu, |
| Гhe Hachijuni Bank, Limited | | | July 9, 2021 December 2, 2020 | | | See (Note 5) |
| ne menjun buik, Emited | | | June 26, 2020 | | | |
| The Chugoku Bank, Limited | | | May 29, 2020 | | | |
| | 2,000 | 0.60500% | May 28, 2021 | | | |
| The Iyo Bank, LTD. | 1,000 | 0.63120% | April 30, 2021 | | | |
| | 1,000 | 0.03793% | January 27, 2022 | | | |
| | | · · · · · · · · · · · · · · · · · · · | | | | |
| | 1,000 | 0.08643% (Note 6) | June 30, 2025 | | | |
| The Yamaguchi Bank, Ltd. | 1.000 | | May 1, 2019 | | | |
| | | | September 4, 2020 | | | |
| | 1,000 | 0.47750% | January 10, 2029 | | | |
| Meiji Yasuda Life Insurance Company | | | April 27, 2022 | | | |
| The Joyo Bank, Ltd. | | | March 27, 2020 | | | |
| The 77 Depts Ltd | 1,000 | 0.38630% | March 3, 2027 | | | |
| The 77 Bank, Ltd. | 2,000 | 0.06643% (Note 6) | June 30, 2023 | | | |
| The Gunma Bank, Ltd. | | (| May 31, 2018 | | | |
| Shinsei Bank, Limited | 1.000 | 1.53375% | May 30, 2025 | | | |
| The Hiroshima Bank, Ltd. | 1,000 | 0.02793% | January 27, 2021 | | | |
| | 1,000 | (Note 6) | January 27, 2021 | | | |
| | W202 272 | | | | | |
| Total long-term loans (Note 7) | ¥383,250 | | | | | |
| Total borrowings | ¥395,250 | | | | | |

Notes:

- 1. With respect to the date of repayment in case of more than one short-term loan from the same lender, the earliest date of repayment for all such loans coming due is given.
- 2. Scheduled for repayment of ¥125 million at six-month intervals and ¥2,625 million at the final maturity date.
- 3. Scheduled for repayment of ¥250 million at six-month intervals and ¥5,250 million at the final maturity date.

. .

- 4. Use of funds for the above includes acquisition of real estate or beneficiary interests, repayment of borrowings and working capital, etc.
- 5. A special agreement attached to "Loan Agreement" entered into between NBF and each financial institution provides that the above borrowings from all financial institutions rank pari passu to each other.
- 6. This loan is a floating rate loan. Other long-term loans are all fixed rate loans.
- 7. The total amount of long-term loans (i.e. excluding those expected to be repaid within one year) repayable within 5 years of the date of the balance sheet and expected to be repaid by specific year(s) is as follows.

.

| | | | (Yen | in millions) |
|-----------------|--------------|--------------|--------------|--------------|
| | 1 to 2 years | 2 to 3 years | 3 to 4 years | 4 to 5 years |
| Long-term loans | ¥41,250 | ¥62,250 | ¥50,000 | ¥25,000 |

NBF Bonds

| Issue | Issue date | Balance as of June 30, 2017 (Yen in millions) | Coupon | Maturity date | Redemption | Use of funds | Notes |
|------------------------|---------------|--|----------|------------------|----------------|-----------------|------------------|
| Issue | issue uate | (Ten in minions) | Coupon | uate | Keuemption | Tunus | |
| No. 3 Unsecured Bonds | June 12, 2003 | ¥10,000 | 2.00000% | June 12, 2018 | Bullet payment | Note 1 | Notes 2 and 4 |
| No. 13 Unsecured Bonds | June 26, 2013 | 10,000 | 1.16800% | June 26, 2023 | Bullet payment | Note 1 | Notes 3 and 5 |
| No. 14 Unsecured Bonds | June 9, 2016 | 5,000 | 1.00000% | June 8, 2046 | Bullet payment | Note 1 | Notes 3 and 5 |
| No. 15 Unsecured Bonds | May 22, 2017 | 5,000 | 0.91400% | May 22, 2037 | Bullet payment | Note 1 | Notes 3 and 5 |
| Total (Note 6) | | ¥30,000 | | | | | |

Notes:

1. Use of funds includes acquisition of real estate, repayment of borrowings and investment corporation bonds, etc.

2. These bonds are only issued to qualified institutional investors.

3. Rank pari passu with all other publicly and privately issued bonds.

4. Subject to provision of collateral and financial restrictions pursuant to material decline in credit rating.

5. Subject to provision of collateral restrictions.

6. The total amount of bonds repayable within 5 years of the date of the balance sheet and expected to be repaid by specific year(s) is as follows.

| | | | | (Ye | en in millions) |
|------------------------------|---------------|--------------|--------------|--------------|-----------------|
| | Within 1 year | 1 to 2 years | 2 to 3 years | 3 to 4 years | 4 to 5 years |
| Investment corporation bonds | ¥10,000 | _ | — | _ | _ |

Others

NBF has security deposits totaling ¥50,123 million as of June 30, 2017.

Capital Expenditures

1. Planning

As of June 30, 2017, NBF is planning the following capital expenditures for the renovation of its properties. The amounts below include repairs and maintenance costs that will be expensed as incurred. Moreover, in addition to a steady program of expenditures for construction, repair and renovation of facilities, a program of renewal construction is being implemented in order to increase competitive power in the market as well as to increase the level of tenant satisfaction based on the results of tenant satisfaction surveys and neighboring competitive building specification surveys, etc.

| | | | | Estimated amounts | |
|---------------------------------------|--|---|------------------|---|---------------------------|
| Name of property | Objective | Estimated duration | Total amounts | Payment for the current period (from January 1, 2017 to June 30, 2017) | Cumulative amount paid |
| | | | | (Yen in millions) | |
| Sun Mullion NBF Tower | Renovation of air conditioning① | From July 2017 to December 2017 | 514 | _ | _ |
| Shiba NBF Tower | Renovation of air conditioning① | From July 2017 to December 2017 | 352 | _ | _ |
| Shiba NBF Tower | Renovation of air conditioning ² | From January 2018 to June 2018 | 246 | _ | _ |
| Shin-Kawasaki Mitsui Bldg. | Renovation of emergency power generators | From July 2017 to February 2018 | 221 | _ | _ |
| Sun Mullion NBF Tower | Renovation of air conditioning ² | From January 2018 to June 2018 | 214 | _ | _ |
| NBF Utsunomiya Bldg. | Renovation of air conditioning① | From July 2017 to December 2017 | 159 | _ | _ |
| NBF Utsunomiya Bldg. | Renovation of air conditioning ² | From January 2018 to June 2018 | 153 | _ | _ |
| NBF Ikebukuro East | Renovation of sanitation | From January 2018 to June 2018 | 150 | _ | _ |
| Nishi-Shinjuku Mitsui Bldg. | Renovation of fire alarm system | From August 2017 to March 2018 | 140 | _ | _ |
| Shinjuku Mitsui Bldg. No.2 | Renovation of elevator ① | From January 2018 to June 2018 | 116 | _ | _ |
| Shinjuku Mitsui Bldg. No.2 | Renovation of elevator ² | From July 2017 to December 2017 | 112 | _ | _ |
| Nakanosakaue Sunbright Twin | Renovation of security system① | From February 2017 to August 2017 | 100 | _ | _ |
| Nakanosakaue Sunbright Twin | Renovation of security system ⁽²⁾ | From November 2017 to March 2018 | 100 | _ | _ |
| NBF Shibakouen Daimon Street Bldg. | Renovation of sanitation | From January 2018 to June 2018 | 97 | _ | _ |
| Tsukuba Mitsui Bldg. | Renovation of security system | From July 2017 to December 2017 | 97 | _ | _ |
| NBF Akasaka Sanno Square | Renovation of air conditioning | From September 2017 to November 2017 | 76 | _ | _ |
| NBF Urawa Bldg. | Renovation of restroom | From April 2018 to June 2018 | 28 | _ | _ |

2. Capital Expenditures for the Current Period

The following table sets forth the capital expenditures for the current period. NBF posted ¥4,162 million in capital expenditures together with ¥933 million for repairs and maintenance expenses.

| Name of property | Objective | Period | Expenditure (Yen in millions) |
|------------------------------|--|-----------------------------------|--------------------------------------|
| Gate City Ohsaki | Renovation of emergency power generators, renovation of air conditioning, renovation of lighting equipment, etc. | | ¥530 |
| Shiba NBF Tower | Renovation of air conditioning, renovation of lighting control panel, renovation of condenser, etc. | | 432 |
| Tsukuba Mitsui Bldg. | Renovation of air conditioning, renovation of water pipes, business continuity planning countermeasure work, etc. | | 226 |
| Yokohama ST Bldg. | Renovation of air conditioning, renovation of restroom, renovation of clean water pump, etc. | | 212 |
| Nishi-Shinjuku Mitsui Bldg. | Renovation of emergency power generators, renovation of air conditioning, renovation of elevator, etc. | | 169 |
| NBF Shin-Urayasu Tower | Renovation of air conditioning, renovation of lighting equipment in car parking, renovation of adjustment machine in car parking, etc. | From January 2017 to June 2017 | 167 |
| NBF Shinkawa Bldg. | Renovation of water supply equipment (East Building), renovation of emergency elevator (West Building), renovation of fire alarm system (West Building), etc. | | 132 |
| Nakanosakaue Sunbright Twin | Renovation of coil unit, renovation of security system, renovation of parking equipment, etc. | | 113 |
| NBF Utsunomiya Bldg. | Renovation of air conditioning, renovation of car parking tower, renovation of watt-hour meter, etc. | | 113 |
| Celestine Shiba Mitsui Bldg. | Renovation of high ceiling, renovation of restroom, renovation of electronic water heater, etc. | | 101 |
| NBF Akasaka Sanno Square | Renovation of air conditioning, renovation of parking lot facilities, renovation of watt-hour meter, etc. | | 81 |

| NBF Niigata Telecom Bldg. | Renovation of disaster preventation equipment, renovation of air conditioning, renovation of lighting equipment in rental room, etc. | 64 |
|---------------------------|---|--------|
| Parale Mitsui Bldg. | Renovation of emergency power generators, renovation of elevator, renovation of condenser, etc. | 44 |
| Other buildings | Asset preservation construction and other renewal construction to improve tenant satisfaction, etc. | 845 |
| Total | | ¥3,229 |

Expenses regarding Entrustment, etc.

The following table sets forth the breakdown of entrustment fees, etc. paid by NBF.

| | For the six months ended June 30, 2017 | For the six months ended December 31, 2016 | For the six months ended June 30, 2016 |
|--|--|--|--|
| Item | | (Yen in millions) | |
| Asset management fees | ¥1,310 | ¥1,283 | ¥1,264 |
| Asset custody fees | 50 | 50 | 49 |
| Agent fees (stock transfer, accounting | | | |
| and administrative) | 52 | 46 | 47 |
| Directors' remuneration | 13 | 13 | 13 |
| Auditor's fees | 14 | 14 | 14 |
| Other expenses | 110 | 96 | 118 |
| Total | ¥1,549 | ¥1,502 | ¥1,505 |

Trading Activities during the Current Period

1. Trading of Real Estate and Real Estate Held in Trust

The following table shows a summary of real estate and real estate held in trust, acquired or sold by NBF in the current period.

| | | (Yen in millions) | |
|--|----------------|-------------------------------|--|
| | Acquisitions | | |
| Name of building | Date | Acquisition price (Note 1) | |
| Kowa Nishi-Shinbashi Bldg.B (Additional Acquisition) | April 28, 2017 | ¥38 | |
| Total | | ¥38 | |

Note: 1. "Acquisition price" does not include national consumption tax, local consumption tax and miscellaneous costs of acquisition.

| | | (Yen in millions) |
|------------------|----------------|-------------------|
| | Sale | 2 |
| Name of building | Date | Sale price |
| Aqua Dojima East | March 31, 2017 | ¥1,910 |
| Total | | ¥1,910 |

2. Trading of Other Assets Including Total Amount and Transactions

Other major assets besides real estate and real estate held in trust stated above consist mostly of bank deposits or bank deposits included in assets held in trust.

3. Transactions with Related Parties of Asset Management Company

(1) Ongoing Transactions

None. (No purchases, or sales or other transactions involving related parties.)

(2) Fees Paid for the Period from January 1, 2017 to June 30, 2017

| Description of transactions with rel | | | ed parties (Note 1) | | |
|--------------------------------------|---|---|---|-------|--|
| Category | Total fees paid (A) (Yen in millions) | Paid to | Amount of payment (B) (Yen in millions) | B/A | |
| Office management fees, etc. | 1,499 | Mitsui Fudosan Co., Ltd. | 1,458 | 97.3% | |
| (Note 2) | | NBF Office Management Co., Ltd. | 41 | 2.7% | |
| Property maintenance fees | 3,649 | Mitsui Fudosan Facilities Co., Ltd. | 651 | 17.8% | |
| | | Mitsui Fudosan Co., Ltd. | 483 | 13.2% | |
| | | Mitsui Fudosan Building Management Co., Ltd. | 247 | 6.8% | |
| | | Mitsui Fudosan Facilities West Co., Ltd. | 236 | 6.5% | |
| | | Mitsui Fudosan Residential Lease Co.,Ltd. | 1 | 0.0% | |
| Leasing related service fees | 65 | Mitsui Fudosan Co., Ltd. | 25 | 38.9% | |
| | | NBF Office Management Co., Ltd. | 20 | 31.1% | |
| | | Mitsui Fudosan Realty Co., Ltd. | 4 | 5.6% | |

Notes:

- "Related parties" are defined as related parties of asset management companies under asset management agreement with NBF as defined in Article 123 of Order for Enforcement of the Law Concerning Investment Trusts and Investment Corporations, and Article 26, Section 27 of the Regulations regarding management report of the Investment trusts and Investment corporations set by the Investment Trusts Association, Japan. During the period from January 1, 2017 to June 30, 2017, transactions with and fees paid to, Mitsui Fudosan Co., Ltd., NBF Office Management Co., Ltd., Mitsui Fudosan Facilities Co., Ltd., Mitsui Fudosan Building Management Co., Ltd., Mitsui Fudosan Facilities West Co., Ltd., Mitsui Fudosan Residential Lease Co., Ltd. and Mitsui Fudosan Realty Co., Ltd. which meet either of the said definitions, are as described above.
- 2. In terms of properties for which NBF has not entrusted office management businesses to Mitsui Fudosan Co., Ltd. due to its master leasing (13 properties: Gate City Ohsaki, Nishi-Shinjuku Mitsui Bldg., Toranomon Kotohira Tower, Nakameguro GT Tower, Celestine Shiba Mitsui Bldg., Yotsuya Medical Bldg., Higashi Gotanda Square, Panasonic Tokyo Shiodome Bldg., NBF Ogawamachi Bldg., Osaki Bright Core Bright Plaza, Shin-Kawasaki Mitsui Bldg., Parale Mitsui Bldg. and Shinanobashi Mitsui Bldg.), NBF has entrusted them to NBF Office Management Co., Ltd. as business representative of the property owners or lessors.

| | (Yen in millions) |
|---|-------------------|
| Mitsui Fudosan Building Management Co., Ltd | ¥485 |
| Mitsui Fudosan Co., Ltd. | 477 |
| Mitsui Fudosan Facilities West Co., Ltd. | 92 |
| MITSUI Designtec Co.,Ltd. | 12 |
| Mitsui Fudosan Facilities Co., Ltd. | 10 |
| Harajuku-no-mori Co.,Ltd. | 4 |
| Mitsui Fudosan Residential Lease Co., Ltd. | 4 |
| Mitsui Fudosan Realty Co., Ltd. | 0 |
| Daiichi Engei Co., Ltd. | 0 |

3. In addition to the above fees paid, the following have been paid to related parties for repair and maintenance work, etc.

NIPPON BUILDING FUND INC. BALANCE SHEETS

As of June 30, 2017 and December 31, 2016

| As of suite 50, 2017 and Determore 51, 2017 | As of June 30, 2017 | As of December 31, 2016 |
|--|------------------------|----------------------------|
| - | (Yen in r | |
| Assets | ``` | ł |
| Current Assets: | | |
| Cash and cash equivalents (Note 3) | ¥ 11,377 | ¥ 12,039 |
| Tenant receivables | 377 | 353 |
| Prepaid expenses | 613 | 633 |
| Other current assets | 149 | 111 |
| Total current assets | 12,516 | 13,136 |
| Investment Properties: | | |
| Land including trust accounts (Notes 4,13) | 685,133 | 686,138 |
| Buildings and improvements including trust accounts (Notes 4,13) | 422,313 | 420,237 |
| Other tangible assets (Notes 4,13) | 13,666 | 13,530 |
| Less: accumulated depreciation (Notes 4,13) | (152,397) | (145,676) |
| Leasehold rights in trust accounts and other intangible assets (Note 13) | 35,945 | 35,965 |
| Total investment properties, net | 1,004,660 | 1,010,194 |
| Long-term Prepaid Expenses (Note 13) | 28 | 32 |
| Other Assets | 6,697 | 7,073 |
| Total Assets | ¥1,023,901 | ¥1,030,435 |
| Liabilities | | |
| Current Liabilities: | | |
| Short-term loans (Notes 3,6) | ¥ 12,000 | ¥ 7,000 |
| Long-term debt due within one year (Notes 3,6) | 58,750 | 50,750 |
| Accounts payable | 4,643 | 5,360 |
| Rents received in advance | 4,975 | 4,948 |
| Accrued expenses and other liabilities | 1,839 | 1,764 |
| Total current liabilities | 82,207 | 69,822 |
| Long-term Debt (Notes 3,6) | 354,500 | 373,875 |
| Tenant Security Deposits Including Trust Accounts (Note 3) | 50,123 | 50,257 |
| Other Liabilities | 68 | 68 |
| Total Liabilities | 486,898 | 494,022 |
| Net Assets (Note 5) | | |
| Unitholders' Equity | | |
| Unitholders' capital | 519,125 | 519,125 |
| Units authorized: 4,000,000 units | | |
| Units issued and outstanding: 1,412,000 units | | |
| Retained earnings | 17,878 | 17,288 |
| Total Net Assets | 537,003 | 536,413 |
| Total Liabilities and Net Assets | ¥1,023,901 | ¥1,030,435 |

NIPPON BUILDING FUND INC. STATEMENTS OF INCOME

For the six months ended June 30, 2017, December 31, 2016 and June 30, 2016

| | For the six months ended June 30, 2017 | For the six months ended December 31, 2016 | For the six months ended June 30, 2016 |
|---|--|--|--|
| | | (Yen in millions) | |
| Operating Revenues and Expenses | | | |
| Operating Revenues: | | | |
| Rental (Note 7) | ¥33,130 | ¥32,570 | ¥31,748 |
| Other revenues related to property leasing (Note 7) | 3,060 | 3,279 | 2,971 |
| Gains on sales of investment properties (Note 8) | 220 | | 952 |
| Total Operating Revenues | 36,410 | 35,849 | 35,671 |
| Operating Expenses: | | | |
| Property management fees (Note 7) | 5,106 | 5,171 | 4,986 |
| Real estate taxes (Note 7) | 3,455 | 3,343 | 3,386 |
| Repairs and maintenance (Note 7) | 933 | 857 | 657 |
| Insurance (Note 7) | 38 | 39 | 39 |
| Other rental expenses (Note 7) | 2,967 | 3,163 | 3,012 |
| Depreciation and amortization (Note 7) | 7,248 | 7,170 | 7,075 |
| Asset management fees | 1,310 | 1,283 | 1,264 |
| Other operating expenses | 239 | 219 | 241 |
| Total Operating Expenses | 21,296 | 21,245 | 20,660 |
| Operating Income | 15,114 | 14,604 | 15,011 |
| Non-Operating Revenues and Expenses | | | |
| Non-Operating Revenues: | | | |
| Interest income | 0 | 0 | 1 |
| Other non-operating revenues | 3 | 4 | 2 |
| Non-Operating Expenses: | | | |
| Interest expense | (1,958) | (2,036) | (2,158) |
| Amortization of bond issuance costs | (4) | (6) | (8) |
| Other non-operating expenses | (44) | (45) | (39) |
| Ordinary Income | 13,111 | 12,521 | 12,809 |
| Income before Income Taxes | 13,111 | 12,521 | 12,809 |
| Current and deferred income taxes (Note 9) | (1) | (1) | (1) |
| Net Income | ¥ 13,110 | ¥ 12,520 | ¥ 12,808 |

NIPPON BUILDING FUND INC. STATEMENTS OF CHANGES IN NET ASSETS

For the six months ended June 30, 2017, December 31, 2016 and June 30, 2016

| | | (Yen in millions) | | |
|---------------------------------|--------------------|-------------------------|----------------------|-----------|
| | Number of Units | Unitholders' Capital | Retained Earnings | Total |
| Balance as of December 31, 2015 | 1,412,000 | ¥ 519,125 | ¥ 15,163 | ¥ 534,288 |
| Cash dividends declared | | | (11,347) | (11,347) |
| Net income | | | 12,808 | 12,808 |
| Balance as of June 30, 2016 | 1,412,000 | 519,125 | 16,624 | 535,749 |
| Cash dividends declared | — | — | (11,856) | (11,856) |
| Net income | — | — | 12,520 | 12,520 |
| Balance as of December 31, 2016 | 1,412,000 | 519,125 | 17,288 | 536,413 |
| Cash dividends declared | _ | _ | (12,520) | (12,520) |
| Net income | | _ | 13,110 | 13,110 |
| Balance as of June 30, 2017 | 1,412,000 | ¥ 519,125 | ¥ 17,878 | ¥ 537,003 |

NIPPON BUILDING FUND INC. STATEMENTS OF CASH FLOWS

For the six months ended June 30, 2017, December 31, 2016 and June 30, 2016

| | For the six months ended June 30, 2017 | For the six months ended December 31, 2016 | For the six months ended June 30, 2016 |
|--|---|---|---|
| | | (Yen in millions) | |
| Cash Flows from Operating Activities: | | | |
| Income before income taxes | ¥ 13,111 | ¥ 12,521 | ¥ 12,809 |
| Depreciation and amortization | 7,248 | 7,170 | 7,075 |
| Amortization of bond issuance costs | 4 | 6 | 8 |
| Interest expense | 1,958 | 2,036 | 2,158 |
| (Increase) Decrease in tenant receivables | (24) | 8 | (32) |
| Increase (Decrease) in accounts payable | (712) | 647 | (781) |
| Increase in rents received in advance | 27 | 50 | 84 |
| Decrease in investment properties due to sales | 1,683 | | 5,440 |
| Cash payments of interest expense | (2,004) | (2,141) | (2,201) |
| Others, net | 118 | 570 | (556) |
| Net Cash Provided by Operating Activities | 21,409 | 20,867 | 24,004 |
| Cash Flows from Investing Activities: | | | |
| Payments for purchases of investment properties | (2,697) | (14,879) | (23,750) |
| Payments for purchases of intangible assets | — | | (111) |
| Proceeds from tenant security deposits | 1,281 | 2,612 | 2,960 |
| Payments for tenant security deposits | (1,415) | (1,729) | (1,515) |
| Payments for security deposits paid to lessors | (12) | (5) | (8) |
| Others, net | (300) | (203) | (220) |
| Net Cash Used in Investing Activities | (3,143) | (14,204) | (22,644) |
| Cash Flows from Financing Activities: | | | |
| Net proceeds from (repayment of) short-term loans | 5,000 | (1,000) | (4,000) |
| Proceeds from long-term debt | 20,000 | 13,000 | 56,000 |
| Repayment of long-term debt | (31,375) | (13,375) | (37,375) |
| Payments for bond issuance costs | (36) | (1) | (38) |
| Payment of dividends | (12,517) | (11,854) | (11,347) |
| Net Cash Provided by (Used in) Financing Activities | (18,928) | (13,230) | 3,240 |
| Net Change in Cash and Cash Equivalents | (662) | (6,567) | 4,600 |
| Cash and Cash Equivalents at the Beginning of Period | 12,039 | 18,606 | 14,006 |
| Cash and Cash Equivalents at the End of Period | ¥ 11,377 | ¥ 12,039 | ¥ 18,606 |

NIPPON BUILDING FUND INC.

Notes To Financial Statements

For the six months ended June 30, 2017, December 31, 2016 and June 30, 2016 Note 1 – Organization and Basis of Presentation

Organization

Nippon Building Fund Inc. (hereinafter "NBF") was formed on March 16, 2001 as an investment corporation under the Law Concerning Investment Trusts and Investment Corporations of Japan (hereinafter the Investment Trust Law of Japan) with Mitsui Fudosan Co., Ltd., Sumitomo Mitsui Trust Bank, Limited., and Nippon Building Fund Management Ltd. (hereinafter "NBFM") acting as sponsors. Registration with the Kanto Local Finance Bureau of the Ministry of Finance was completed on May 10, 2001 and NBF started acquisition of office properties on May 23, 2001.

NBF is an externally managed real estate fund, formed as an investment corporation. NBFM, as NBF's asset management company, is engaged in acquiring, managing, leasing, and renovating office properties. Mitsui Fudosan Co., Ltd. currently owns 46% of NBFM while Sumitomo Life Insurance Company owns 35% and the remaining 19% is mainly owned by financial institutions.

On September 10, 2001, NBF had raised approximately ¥50,000 million through an initial public offering of units. Those units are listed on the J-REIT section of the Tokyo Stock Exchange.

As of June 30, 2017, NBF had ownership or beneficiary interests in 74 office properties containing approximately 1,094,812 square meters of rentable office space. As of June 30, 2017, NBF had leased office space to 1,590 tenants engaged in a variety of businesses. The occupancy rate for the office properties was approximately 98.8%.

Basis of Presentation

The accompanying financial statements have been prepared in accordance with the provisions set forth in the Investment Trust Law of Japan and the Japanese Financial Instruments and Exchange Law and their related accounting regulations, and in conformity with accounting principles generally accepted in Japan (hereinafter "Japanese GAAP"), which are different in certain respects as to application and disclosure requirements of International Financial Reporting Standards.

The accompanying financial statements have been restructured and translated into English from the financial statements of NBF prepared in accordance with Japanese GAAP and filed with the appropriate Local Finance Bureau of the Ministry of Finance as required by the Financial Instruments and Exchange Law. Some supplementary information included in the statutory Japanese language financial statements, but not required for fair presentation, is not presented in the accompanying financial statements. NBF does not prepare consolidated financial statements, as NBF has no subsidiaries.

Note 2 – Summary of Significant Accounting Policies

Cash and Cash Equivalents

NBF considers all highly liquid investments with original maturity of three months or less to be cash and cash equivalents.

Investment Properties

Investment properties are recorded at cost, which includes the allocated purchase price, related costs and expenses for acquisition of the office properties and the beneficiary interests of properties in trust. Property and equipment balances are depreciated using the straight-line method over the estimated useful lives. The estimated useful lives of the principal tangible fixed assets (including assets held in trust) are as follows:

Buildings and improvements including trust accounts Buildings and improvements 2-50 years

| 2-50 years |
|------------|
| 2-17 years |
| 2-19 years |
| |

Costs related to the renovation, construction and improvement of properties are capitalized. Expenditures for repairs and maintenance which do not add to the value or prolong the useful life of a property, are expensed when incurred.

Investment Corporation Bond Issuance Costs

Deferred investment corporation bond issuance costs are amortized using the straight-line method over the respective terms of the bonds.

Income Taxes

Income taxes are accounted for on the basis of income for financial statement purposes. The tax effect of temporary differences between the amounts of assets and liabilities for financial statements and for income tax purposes is recognized as deferred taxes.

Real Estate Taxes

Real estate taxes are imposed on properties on a calendar year basis and expensed when incurred. In terms of newly purchased properties, NBF capitalizes a portion of the real estate taxes that relate to a period from the purchase date of each property until the end of the calendar year as part of the acquisition cost of the relevant property. Capitalized real estate taxes amounted to ¥41 million for the period ended June 30, 2017, ¥18 million for the period ended June 30, 2016.

Revenue Recognition

NBF operates office properties that are rented to tenants on lease terms of generally two years, with monthly payments due in advance. Rental and other property income is recorded when due from tenants and is recognized monthly as it is earned. Common area charges provided for in tenant leases are recognized as income when earned and their amounts can be reasonably estimated.

Accounting Treatment of Beneficiary Interests in Trust Assets including Real Estate

For trust beneficiary interests in real estate, all accounts of assets and liabilities within assets in trust as well as all income generated and expenses incurred from assets in trust are recorded in the relevant balance sheet and income statement accounts.

Note 3 – Financial Instruments

Status of Financial Instruments

Policy for Financial Instruments

NBF procures funds for acquisition of assets and repayment of debt, which includes repayment of tenant security deposits, loans and investment corporation bonds, through issuance of new investment units, bank loans and issuance of investment corporation bonds, with the aim of ensuring steady asset growth and stable earnings from a mid- and long-term angle.

As a general rule NBF invests surplus funds in deposits considering safety of the investments.

NBF may enter into derivative transactions solely for the purpose of reducing interest rate risks and other risks arising from liabilities. NBF does not engage in speculative transactions. Currently NBF is not engaged in any derivative transactions.

Financial Instruments, Their Risks and Risk Management System

Deposits are used for investment of NBF's surplus funds. These deposits are exposed to credit risks such as bankruptcy of the depository financial institutions. NBF limits credit risk by using only short-term deposits in financial institutions with high credit ratings.

Proceeds from loans and investment corporation bonds are used mainly to acquire real estate properties and repay outstanding loans and bonds. While these loans and bonds are exposed to liquidity risk, such risk is managed in the following ways such as diversifying the means of funding and lending institutions, dispersing repayment dates, establishing committed credit line, keeping sufficient liquidity in hand, and monitoring cash flows projected monthly.

Floating rate loans are exposed to interest-rate fluctuation. NBF limits the impact of such risks by maintaining the ratio of interest-bearing liabilities to total assets low and the level of long-term fixed-rate debt high.

Tenant security deposits are exposed to liquidity risk arising from vacating of properties by tenants due to the termination of contract. NBF manages this risk by monitoring forecasted cash flows on a monthly basis to ensure it has sufficient funds.

Supplemental Explanation regarding Fair Values of Financial Instruments

The fair value of financial instruments is based on their observable market value, if available. When there is no observable market value available, fair value is based on a price that is reasonably estimated. Since various factors are reflected in estimating the fair value, different assumptions and factors could result in a different value.

Estimated Fair Value of Financial Instruments

Book value, fair value and difference between the two as of June 30, 2017 are as follows.

The financial instruments for which it is very difficult to estimate the fair value are excluded from the following table (See Note 2. below).

| | | | (Yen in millions) |
|-------------------------------|------------|------------|-------------------|
| | Book value | Fair value | Difference |
| Assets | | | |
| (1) Cash and cash equivalents | ¥ 12,039 | ¥ 12,039 | ¥ — |
| Total | ¥ 12,039 | ¥ 12,039 | ¥ — |
| Liabilities | | | |
| (1) Short-term loans | ¥ 7,000 | ¥ 7,000 | ¥ — |
| (2) Long-term debt due within | | | |
| (2) One year | 50,750 | 51,045 | 295 |
| (3) Long-term debt | 373,875 | 381,962 | 8,087 |
| Total | ¥431,625 | ¥440,007 | ¥8,382 |

Notes:

1. Methods to Estimate Fair Value of Financial Instruments

Assets:

(1) Cash and cash equivalents

Book values of those instruments are used to determine their fair values, as the book values are considered to approximate fair values because these instruments are settled within a short term period.

Liabilities:

(1) Short-term loans

Book values of those instruments are used to determine their fair values, as the book values are considered to approximate fair values because these instruments are settled within a short term period.

(2) Long-term debt due within one year

Long-term debt due within one year which includes Investment corporation bonds and Long-term loans are as follows.

| (Yen in millions) | | | | |
|----------------------------------|------------|------------|------------|--|
| | Book value | Fair value | Difference | |
| (1) Investment corporation bonds | ¥10,000 | ¥10,176 | ¥ 176 | |
| (2) Long-term loans | 48,750 | 49,236 | 486 | |
| Total | ¥58,750 | ¥59,412 | ¥662 | |

(1) Investment corporation bonds

Fair values of investment corporation bonds are based on observable market value, if available. When there is no observable market value available, fair values are calculated based on the present value of principal and interest cash flows discounted at the current interest rate that is estimated by taking into consideration the remaining term of the investment corporation bonds and their credit risk.

(2) Long-term loans

Fair values of floating rate long-term loans are based on the book values because the market interest rates are reflected within a short term period and the book values are considered to approximate fair values. Fair values of fixed rate long-term loans are based on the present value of principal and interest cash flows discounted at the current interest rate estimated to be applied if similar new loans were entered into.

(3) Long-term debt

Long-term debt which includes Investment corporation bonds and Long-term loans are as follows.

| | | | (Yer | in millions) |
|-----|------------------------------|------------|------------|--------------|
| | | Book value | Fair value | Difference |
| (1) | Investment corporation bonds | ¥20,000 | ¥19,881 | ¥ (119) |
| (2) | Long-term loans | 334,500 | 341,007 | 6,507 |
| | Total | ¥354,500 | ¥360,888 | ¥6,388 |

(1) Investment corporation bonds

Fair values of investment corporation bonds are based on observable market value, if available. When there is no observable market value available, fair values are calculated based on the present value of principal and interest cash flows discounted at the current interest rate that is estimated by taking into consideration the remaining term of the investment corporation bonds and their credit risk.

(2) Long-term loans

Fair values of floating rate long-term loans are based on the book values because the market interest rates are reflected within a short term period and the book values are considered to approximate fair values. Fair values of fixed rate long-term loans are based on the present value of principal and interest cash flows discounted at the current interest rate estimated to be applied if similar new loans were entered into.

Book value, fair value and difference between the two as of December 31, 2016 are as follows. The financial instruments for which it is very difficult to estimate the fair value are excluded from the following table (See Note 2. below).

| | | | | (Yen in millions) |
|-----|---------------------------|------------|------------|-------------------|
| | | Book value | Fair value | Difference |
| | Assets | | | |
| (1) | Cash and cash equivalents | ¥ 12,039 | ¥ 12,039 | ¥ — |
| | Total | ¥ 12,039 | ¥ 12,039 | ¥ — |
| | Liabilities | | | |
| (1) | Short-term loans | ¥ 7,000 | ¥ 7,000 | ¥ — |
| (2) | Long-term debt due within | | | |
| (2) | one year | 50,750 | 51,045 | 295 |
| (3) | Long-term debt | 373,875 | 381,962 | 8,087 |
| | Total | ¥431,625 | ¥440,007 | ¥8,382 |

Notes:

1. Methods to Estimate Fair Value of Financial Instruments

Assets:

(1) Cash and cash equivalents

Book values of those instruments are used to determine their fair values, as the book values are considered to approximate fair values because these instruments are settled within a short term period.

Liabilities:

(1) Short-term loans

Book values of those instruments are used to determine their fair values, as the book values are considered to approximate fair values because these instruments are settled within a short term period.

(2) Long-term debt due within one year

Long-term debt due within one year which includes Investment corporation bonds and Long-term loans are as follows.

| | | | | (Yen in millions) |
|-----|------------------------------|------------|------------|-------------------|
| | | Book value | Fair value | Difference |
| (1) | Investment corporation bonds | ¥10,000 | ¥10,081 | ¥ 81 |
| (2) | Long-term loans | 40,750 | 40,964 | 214 |
| | Total | ¥50,750 | ¥51,045 | ¥295 |

(1) Investment corporation bonds

Fair values of investment corporation bonds are based on observable market value, if available. When there is no observable market value available, fair values are calculated based on the present value of principal and interest cash flows discounted at the current interest rate that is estimated by taking into consideration the remaining term of the investment corporation bonds and their credit risk.

(2) Long-term loans

Fair values of floating rate long-term loans are based on the book values because the market interest rates are reflected within a short term period and the book values are considered to approximate fair values. Fair values of fixed rate long-term loans are based on the present value of principal and interest cash flows discounted at the current interest rate estimated to be applied if similar new loans were entered into.

(3) Long-term debt

Long-term debt which includes Investment corporation bonds and Long-term loans are as follows.

| | | (Yen | in millions) |
|----------------------------------|------------|------------|--------------|
| | Book value | Fair value | Difference |
| (1) Investment corporation bonds | ¥25,000 | ¥25,269 | ¥ 269 |
| (2) Long-term loans | 348,875 | 356,693 | 7,818 |
| Total | ¥373,875 | ¥381,962 | ¥8,087 |

(1) Investment corporation bonds

Fair values of investment corporation bonds are based on observable market value, if available. When there is no observable market value available, fair values are calculated based on the present value of principal and interest cash flows discounted at the current interest rate that is estimated by taking into consideration the remaining term of the investment corporation bonds and their credit risk.

(2) Long-term loans

Fair values of floating rate long-term loans are based on the book values because the market interest rates are reflected within a short term period and the book values are considered to approximate fair values. Fair values of fixed rate long-term loans are based on the present value of principal and interest cash flows discounted at the current interest rate estimated to be applied if similar new loans were entered into.

2. Financial Instruments for Which It Is Very Difficult to Estimate the Fair Value.

| | | (Yen in millions) |
|---|---------------------|-------------------------|
| | As of June 30, 2017 | As of December 31, 2016 |
| Tenant security deposits including trust accounts | ¥50,123 | ¥50,257 |

Security deposits from tenants are not subject to fair value disclosure because they are not marketable, and actual deposit period is not estimable as leases may be cancelled, renewed or re-signed even if a lease term is set in the lease contract, that makes a reasonable estimate of future cash flows difficult.

3. Redemption Schedule for Monetary Claims as of June 30, 2017

(Yen in millions)

| | Due within one year | Due after one to two years | Due after two to three years | Due after three to four years | Due after four to five years | Due after five years |
|---------------------------|---------------------|-------------------------------|---------------------------------|-------------------------------------|---------------------------------|-------------------------|
| Cash and cash equivalents | ¥11,377 | _ | _ | _ | _ | _ |

Redemption Schedule for Monetary Claims as of December 31, 2016

| | | | | | (Ye | n in millions) |
|---------------------------|---------------------|----------------------------|------------------------------|-------------------------------------|---------------------------------|-------------------------|
| | Due within one year | Due after one to two years | Due after two to three years | Due after three to four years | Due after four to five years | Due after five years |
| Cash and cash equivalents | ¥12,039 | _ | _ | _ | _ | _ |

| 1 5 | | 1 | | | , | |
|------------------------------------|---------------------|----------------------------------|------------------------------------|-------------------------------------|------------------------------------|-------------------------|
| | | | | | (Ye | en in millions) |
| | Due within one year | Due after one to two years | Due after two to three years | Due after three to four years | Due after four to five years | Due after five years |
| Short-term loans | ¥12,000 | ¥ — | ¥ — | ¥ — | ¥ — | ¥ — |
| Investment corporation bonds | 10,000 | _ | _ | _ | _ | 20,000 |
| Long-term loans | 48,750 | 41,250 | 62,250 | 50,000 | 25,000 | 156,000 |
| Total | ¥70,750 | ¥41,250 | ¥62,250 | ¥50,000 | ¥25,000 | ¥176,000 |

4. Repayment Schedule for Loans and Investment Corporation Bonds as of June 30, 2017

Repayment Schedule for Loans and Investment Corporation Bonds as of December 31, 2016

| | | | | | (Ye | en in millions) |
|------------------------------------|---------------------|----------------------------------|------------------------------------|-------------------------------------|------------------------------------|-------------------------|
| | Due within one year | Due after one to two years | Due after two to three years | Due after three to four years | Due after four to five years | Due after five years |
| Short-term loans | ¥7,000 | ¥ — | ¥ — | ¥ — | ¥ — | ¥ — |
| Investment corporation bonds | 10,000 | 10,000 | _ | _ | _ | 15,000 |
| Long-term loans | 40,750 | 38,750 | 61,125 | 56,000 | 34,000 | 159,000 |
| Total | ¥57,750 | ¥48,750 | ¥61,125 | ¥56,000 | ¥34,000 | ¥174,000 |

Note 4– Schedule of Tangible Assets of Investment Properties

Tangible assets as of June 30, 2017 and December 31, 2016 consisted of the following:

| ¥1,121,112 | ¥(152,397) | ¥968,715 | 10,000 | ¥(145,676) | ¥974,229 |
|------------|---|---|---|--|--|
| 13 666 | (8,310) | 5,356 | 13,530 | (7,973) | 5,557 |
| 1,681 | (1,195) | 486 | 1,664 | (1,161) | 503 |
| | | | | | |
| 1,977 | (1,420) | 557 | 1,957 | (1,375) | 582 |
| | | | | | |
| 2,806 | (1,405) | 1,401 | 2,818 | (1,351) | 1,467 |
| 1,879 | (1, 149) | 730 | 1,824 | (1,086) | 738 |
| 2,004 | (1,331) | 673 | 1,997 | (1,262) | 735 |
| 3,319 | (1,810) | 1,509 | 3,270 | (1,738) | 1,532 |
| 422,313 | (144,087) | 278,226 | 420,237 | (137,703) | 282,534 |
| | | , | , | | , |
| 190,399 | (74,808) | 115,591 | 190,009 | (72,164) | 117,845 |
| - ,- | () | | | (| - , |
| / | (69,279) | | , | (65,539) | 164,689 |
| / | | / | / | | 686,138 |
| · · · | | , | , | | 346,581 |
| ¥339.584 | ¥ — | ¥339.584 | ¥339.557 | ¥ — | ¥339,557 |
| tion costs | 1 | value | tion costs | | value |
| - | | | | | value |
| A aquici | | Deals | A aquiqi | | Book |
| | | (Yen in | millions) | | |
| | | | | of December 31, | 2016 |
| | Acquisi- tion costs ¥339,584 345,549 685,133 231,914 190,399 422,313 3,319 2,004 1,879 2,806 | Acquisi- tion costs Accumu- lated depreci- ation $\frac{339,584}{339,584}$ $\underline{4}$ $ 345,549$ $ 685,133$ $ 231,914$ (69,279) $190,399$ (74,808) $422,313$ (144,087) $3,319$ (1,810) $2,004$ (1,331) $1,879$ (1,149) $2,806$ (1,405) $1,977$ (1,420) $1,681$ (1,195) | Acquisi- tion costsAccumu- latedBook value ation $42339,584$ 4 $ 4339,584$ $4339,584$ 4 $ 4339,584$ $345,549$ $ 345,549$ $685,133$ $ 685,133$ $231,914$ $(69,279)$ $162,635$ $190,399$ $(74,808)$ $115,591$ $422,313$ $(144,087)$ $278,226$ $3,319$ $(1,810)$ $1,509$ $2,004$ $(1,331)$ 673 $1,879$ $(1,149)$ 730 $2,806$ $(1,405)$ $1,401$ $1,977$ $(1,420)$ 557 $1,681$ $(1,195)$ 486 | $\begin{tabular}{ c c c c c c c c c c c c c c c c c c c$ | $\begin{tabular}{ c c c c c c c c c c c c c c c c c c c$ |

Note 5 – Net Assets

NBF issues only non-par value units in accordance with the Investment Trust Law of Japan and all of the issue prices of new units are designated as stated capital. NBF maintains at least ¥50 million as the minimum net assets as required by the Investment Trust Law of Japan.

Note 6 – Short-Term Loans and Long-Term Debt

Short-term loans consist of short-term notes and short-term borrowings under loan agreements. The annual interest rates on short-term loans outstanding are floating rates and on June 30, 2017 and December 31, 2016 were at 0.05% respectively. Long-term debt as of June 30, 2017 and December 31, 2016 consisted of the following:

| | | As of June 30, 2017 | As of December 31, 2016 |
|-----------------------------------|---|------------------------|-------------------------------|
| | - | (Yen in | millions) |
| 1 | 029 principally from banks and est rates mainly ranging from 0.0% | ¥383,250 | ¥389,625 |
| 2.04% unsecured bonds due 2017 | (Note 1) | ŧ383,230 _ | ₹389,023 10,000 |
| 2.00% unsecured bonds due 2017 | | 10,000 | , |
| | (Note 2) | 10,000 | 10,000 |
| 1.17% unsecured bonds due 2023 | (Note 1) | 10,000 | 10,000 |
| 0.91% unsecured bonds due 2037 | (Note 1) | 5,000 | - |
| 1.00% unsecured bonds due 2046 | (Note 1) | 5,000 | 5,000 |
| | · · · · · · - | 413,250 | 424,625 |
| Less: amount due within one year. | | 58,750 | 50,750 |
| 5 | - | ¥354,500 | ¥373,875 |

Notes: 1. Subject to provision of collateral restrictions.

2. Subject to provision of collateral and financial restrictions pursuant to material decline in credit rating.

The annual maturities of long-term debt as of June 30, 2017 were as follows:

| | () | (en in millions) |
|-------------------------------|----|------------------|
| Due after one to two years | | ¥ 41,250 |
| Due after two to three years | | 62,250 |
| Due after three to four years | | 50,000 |
| Due after four to five years | | 25,000 |
| Due after five years | | 176,000 |

During the periods ended June 30, 2017 and December 31, 2016, NBF had commitment credit line contracts of ¥60 billion with several financial institutions to reduce refinancing risk. The unused amount of such committed credit lines was ¥60 billion as of June 30, 2017.

Note 7 – Rental Revenues and Expenses

Rental revenues and expenses for the periods ended June 30, 2017, December 31, 2016 and June 30, 2016 were as follows:

| 5110 w 3. | For the six months ended June 30, 2017 | For the six months ended December 31, 2016 | For the six months ended June 30, 2016 |
|---|--|---|--|
| | | (Yen in millions) | |
| Revenues from Property Leasing: Rental: | | | |
| Rental revenues | ¥30,357 | ¥29,761 | ¥28,956 |
| Common area charges. | 2,660 | 2,696 | 2,680 |
| Others | 113 | 113 | 112 |
| Subtotal | 33,130 | 32,570 | 31,748 |
| Other revenues related to property leasing: | | | |
| Parking lots | 684 | 691 | 675 |
| Facility charge | 280 | 261 | 270 |
| Incidental income | 1,953 | 2,201 | 1,895 |
| Cancellation fees. | 63 | 52 | 62 |
| Miscellaneous income | 80 | 74 | 69 |
| Subtotal | 3,060 | 3,279 | 2,971 |
| Total revenues from property leasing. | 36,190 | 35,849 | 34,719 |
| Rental Expenses: | | | |
| Property management fees. | 5,106 | 5,171 | 4,986 |
| Real estate taxes | 3,455 | 3,343 | 3,386 |
| Repairs and maintenance | 933 | 857 | 657 |
| Insurance | 38 | 39 | 39 |
| Other rental expenses | 2,967 | 3,163 | 3,012 |
| Depreciation and amortization | 7,248 | 7,170 | 7,075 |
| Total rental expenses | 19,747 | 19,743 | 19,155 |
| Operating Income from Property Leasing Activities | ¥16,443 | ¥16,106 | ¥15,564 |

Note 8 – Gains on Sales of Investment Properties

Gains on sales of investment properties for the periods ended June 30, 2017 and June 30, 2016 were as follows. No investment properties were sold during the period ended December 31, 2016.

| For the six months ended June 30, 2017 | |
|---|-------------------|
| Aqua Dojima East | (Yen in millions) |
| Proceeds from sale of investment property | ¥1,910 |
| Cost of sale of investment property | 1,683 |
| Other related sale expenses | 7 |
| Gain on sale of investment property | ¥ 220 |

onthe onded June 20, 2017

| For the six months ended June 30, 2010 |
|--|
|--|

| NBF Atugi Bldg. | (Yen in millions) |
|---|-------------------|
| Proceeds from sale of investment property | ¥2,750 |
| Cost of sale of investment property | 2,122 |
| Other related sale expenses | 53 |
| Gain on sale of investment property | ¥ 575 |

| NBF Sendai Honcho Bldg. | (Yen in millions) |
|---|-------------------|
| Proceeds from sale of investment property | ¥3,700 |
| Cost of sale of investment property | 3,319 |
| Other related sale expenses | 5 |
| Gain on sale of investment property | ¥ 376 |

Note 9 – Income Taxes

NBF is subject to income taxes in Japan. The effective tax rate on NBF's income was 0.01% for the periods ended June 30, 2017, December 31, 2016 and June 30, 2016. The following table summarizes the significant differences between the statutory tax rates and NBF's effective tax rates for financial statement purposes.

| | For the six months ended June 30, 2017 | For the six months ended December 31, 2016 | For the six months ended June 30, 2016 |
|-----------------------------------|--|--|--|
| Statutory tax rate | 31.74% | 31.74% | 32.31% |
| Deductible dividends | (31.21) | (31.74) | (29.91) |
| Reserve for advanced depreciation | (0.53) | _ | (2.40) |
| Others | 0.00 | 0.00 | 0.00 |
| Effective tax rate | 0.01% | 0.01% | 0.01% |

NBF was established as an investment corporation under the Investment Trust Law of Japan, and as long as an investment corporation distributes to its unitholders at least 90% of earnings available for dividends for a period and other requirements prescribed in Japanese tax regulations are met, the investment corporation is allowed to deduct total amount of dividends in calculating its taxable income under Japanese tax regulations.

Note 10 – Per Unit Information

Information about earnings per unit for the periods ended June 30, 2017, December 31, 2016 and June 30, 2016 and net assets per unit as of June 30, 2017, December 31, 2016 and June 30, 2016 were as follows.

The computation of earnings per unit is based on the weighted average number of units outstanding during the period. The computation of net assets per unit is based on the number of units outstanding at each period end.

| | For the six months ended June 30, 2017 | For the six months ended December 31, 2016 | For the six months ended June 30, 2016 |
|--|--|--|--|
| Earnings per Unit: | | | |
| Net income per unit (Yen) | ¥9,285 | ¥8,867 | ¥9,070 |
| Weighted average number of units outstanding | 1,412,000 | 1,412,000 | 1,412,000 |
| Net Assets per Unit (Yen) | As of June 30, 2017 ¥380,314 | As of December 31, 2016 ¥379,896 | As of June 30, 2016 ¥379,425 |

Note 11 – Leases

As Lessor

NBF leases some of its investment properties to outside parties under non-cancelable operating leases. As of June 30, 2017 and December 31, 2016, future minimum rental revenues under the non-cancelable operating leases are as follows:

| | As of June 30, 2017 | As of December 31, 2016 |
|---------------------|---------------------|-------------------------|
| | (Yen | in millions) |
| Due within one year | ¥ 20,697 | ¥ 22,066 |
| Due after one year | 30,865 | 36,145 |
| Total | ¥ 51,562 | ¥ 58,211 |

As Lessee

NBF leases some of its investment properties from outside parties under non-cancelable operating leases. As of June 30, 2017 and December 31, 2016, future minimum rental expenses under the non-cancelable operating leases are as follows:

| | As of June 30, 2017 | As of December 31, 2016 |
|---------------------|---------------------|-------------------------|
| | (Yen in n | nillions) |
| Due within one year | ¥ 2 | ¥ 2 |
| Due after one year | 2 | 3 |
| Total | ¥ 4 | ¥ 5 |

Note 12 – Transactions with Related Parties

 Parent Company and Major Corporate Unitholders (For the six months ended June 30, 2017) None applicable.
 (For the six months ended December 31, 2016) None applicable.
 (For the six months ended June 30, 2016) None applicable.

(2) Affiliates

(For the six months ended June 30, 2017) None applicable. (For the six months ended December 31, 2016) None applicable. (For the six months ended June 30, 2016) None applicable.

(3) Sister Companies (For the six months ended June 30, 2017) (For the six months ended December 31, 2016) None applicable. (For the six months ended June 30, 2016) None applicable.

(4) Directors and Major Individual Unitholders (For the six months ended June 30, 2017) None applicable.
(For the six months ended December 31, 2016) None applicable.
(For the six months ended June 30, 2016) None applicable

Note 13 – Investment and Rental Property

NBF owns office buildings (including land) for rent in Tokyo and other areas. The carrying amounts, net changes in the carrying amounts and the fair value of the investment and rental properties are as follows.

| | | (Yen in millions) |
|---|--|--|
| | For the six months ended June 30, 2017 | For the six months ended December 31, 2016 |
| Carrying amount | | |
| Balance at beginning of the Fiscal Period | ¥ 1,010,223 | ¥ 1,002,390 |
| Amount of increase (decrease) during current period | (5,536) | 7,833 |
| Balance at end of the Fiscal Period | 1,004,687 | 1,010,223 |
| Fair value at end of the period | ¥ 1,194,070 | ¥ 1,188,820 |

Notes:

- 1. Carrying amounts represent acquisition cost less accumulated depreciation.
- The major increase in the fiscal period ended June 30, 2017 was mainly due to the acquisitions of a
 property (Kowa Nishi-Shinbashi Bldg. B (additional acquisition), ¥39 million) and the major decrease
 was mainly due to sale of Aqua Dojima East which amounted to ¥ 1,683 million and recognition of
 depreciation costs.

The major increase in the fiscal period ended December 31, 2016 was mainly due to the acquisitions of 3 properties (Nishi-Shinjuku Mitsui Bldg. (additional acquisition), Toyo-cho Center Bldg. and Osaki Bright Core - Bright Plaza (sectional ownership and co-ownership of sectional ownership), ¥12,762 million) and the major decrease was mainly due to recognition of depreciation costs.

3. Fair value at end of the period is based on appraisals provided by independent real estate appraisers.

Information about profit and loss from investment and rental properties is disclosed in Note 7 (Rental Revenues and Expenses) and Note 8 (Gains on Sales of Investment Properties).

Note 14 – Segment Information

Segment Information

Segment information has been omitted as NBF has only one segment, which is real estate leasing business.

Related Information

(For the six months ended June 30, 2017)

1. Information by Products and Services

Disclosure of this information has been omitted as NBF has a single product/service line that accounts for more than 90% of total operating revenues.

- 2. Information by Geographic Areas
 - (1) Operating revenues

Disclosure of this information has been omitted as total domestic revenues account for more than 90% of total operating revenues.

(2) Investment properties

Disclosure of this information has been omitted as total domestic investment properties account for more than 90% of the book value of total investment properties.

3. Information on Major Tenants

| | | (Yen in millions) |
|----------------|--------------------|-------------------|
| Tenant | Operating revenues | Related segment |
| Mitsui Fudosan | | Real estate |
| Co., Ltd. | ¥8,188 | leasing business |

Note: NBF leases properties to Mitsui Fudosan Co., Ltd. under a master lease agreement, and Mitsui Fudosan Co., Ltd. subleases such properties to subtenants.

(For the six months ended December 31, 2016)

1. Information by Products and Services

Disclosure of this information has been omitted as NBF has a single product/service line that accounts for more than 90% of total operating revenues.

2. Information by Geographic Areas

(1) Operating revenues

Disclosure of this information has been omitted as total domestic revenues account for more than 90% of total operating revenues.

(2) Investment properties

Disclosure of this information has been omitted as total domestic investment properties account for more than 90% of the book value of total investment properties.

3. Information on Major Tenants

| | | (Ten in minoris) |
|----------------|--------------------|------------------|
| Tenant | Operating revenues | Related segment |
| Mitsui Fudosan | | Real estate |
| Co., Ltd. | ¥7,878 | leasing business |

Note: NBF leases properties to Mitsui Fudosan Co., Ltd. under a master lease agreement, and Mitsui Fudosan Co., Ltd. subleases such properties to subtenants.

(Ven in millions)

(For the six months ended June 30, 2016)

1. Information by Products and Services

Disclosure of this information has been omitted as NBF has a single product/service line that accounts for more than 90% of total operating revenues.

- 2. Information by Geographic Areas
 - (1) Operating revenues

Disclosure of this information has been omitted as total domestic revenues account for more than 90% of total operating revenues.

(2) Investment properties

Disclosure of this information has been omitted as total domestic investment properties account for more than 90% of the book value of total investment properties.

3. Information on Major Tenants

| - | | (Yen in millions) |
|----------------|--------------------|-------------------|
| Tenant | Operating revenues | Related segment |
| Mitsui Fudosan | | Real estate |
| Co., Ltd. | ¥7,693 | leasing business |

Note: NBF leases properties to Mitsui Fudosan Co., Ltd. under a master lease agreement, and Mitsui Fudosan Co., Ltd. subleases such properties to subtenants.

Note 15 – Significant Subsequent Events

None applicable.

III Appendix

Major Interested Parties

Nippon Building Fund Management Ltd. (Asset Management Company and Administrative Agent regarding the Management of Institutions, herein "NBFM")

NBFM, as Asset Management Company provided for in the Investment Trust Law of Japan, performs management of NBF's assets and undertakes management of the institutions of NBF. As of June 30, 2017, NBFM has been entrusted as an asset management company only by NBF.

Operation

- Undertakes asset management of NBF pursuant to an Asset Management Entrustment Agreement based on an entrustment from NBF in accordance with the Articles of Incorporation of NBF and the Investment Objects and Policies set forth therein.

- Undertakes management of the general affairs of the general meeting of unitholders and the Board of Directors as Administrative Agent regarding the Management of Institutions based on an entrustment from NBF and pursuant to an Agreement for General Administration Regarding the Management of Institutions.

Fees for the Asset Management Operation

Management Fees 1

The amount equivalent to 2.5% effective from July 1, 2003 of the amount of the revenue arising from Real Estate, etc. as calculated on each closing date (provided, however, that revenues from the sale of Real Estate, etc. and other Managed Assets will be excluded) will be payable.

Management Fees 2

The amount equivalent to 3% of income before income tax (provided, however, that in the event a loss is carried forward, then the amount of income before income taxes remaining after such loss has been covered) prior to deduction of Management Fees 2 as calculated on each closing date will be payable.

Management Fees 3

In the event that Real Estate, etc. is newly acquired (in the event of merger, succession of status by merger), compensation equivalent to the total amount of the acquisition price of said Real Estate, etc. (meaning the acquisition price of both land and buildings, in the event of the simultaneous acquisition of multiple units of Real Estate, etc., the acquisition price of each item, and in the event of merger, the appraised value of Real Estate, etc. succeeded by NBF at the time of the merger, provided, however, that national consumption tax, regional consumption tax and miscellaneous costs of acquisition are excluded) multiplied by the following percentage rates will, in principle, be payable, provided, however, that with the approval of the directors of NBF, compensation may be calculated using different rates not exceeding the following rates.

- The portion exceeding \$10,000 million up to and including \$30,000 million 0.2%
- The portion exceeding \$30,000 million up to and including \$50,000 million 0.05%
- The portion exceeding ¥50,000 million nothing

History of NBFM

NBFM is an Asset Management Company which is a limited liability company duly established under the laws of Japan. Major events in the history of NBFM are as follows.

| September 19, 2000 | Established |
|--------------------|--|
| November 17, 2000 | Obtained license as a building lots and building transactions agent under the |
| | Building Lots and Building Transactions Law |
| January 29, 2001 | Obtained approval as a discretionary transaction agent under the Building Lots |
| | and Building Transactions Law |
| February 15, 2001 | Registered as a general real estate investment advisor under the Real Estate |
| | Investment Advisor Registration Regulations |
| March 7, 2001 | Obtained approval as an Asset Management Company under the Investment |
| | Trust Law of Japan |
| March 22, 2001 | Increased capital from ¥100 million to ¥198 million |
| May 23, 2001 | Changed name (from "MF Asset Management Co., Ltd." to "Office Building |
| | Fund Management Japan Limited") |
| June 16, 2001 | Increased capital from ¥198 million to ¥495 million |
| March 14, 2003 | Changed name (from "Office Building Fund Management Japan Limited" to |
| | "Nippon Building Fund Management Ltd.") |
| September 30, 2007 | Registered as a financial instruments firm with the Kanto Local Finance Bureau |
| | Chief (Financial Instruments) No. 371 |

List of Shareholders (as of June 30, 2017)

| | Number | |
|-------------------------------------|-----------------|---------|
| Name | of Shares Owned | Percent |
| Mitsui Fudosan Co., Ltd. | 4,554 | 46.0% |
| Sumitomo Life Insurance Company | 3,465 | 35.0 |
| Sumitomo Mitsui Trust Bank, Limited | 495 | 5.0 |
| Sumitomo Mitsui Banking Corporation | 495 | 5.0 |
| Daido Life Insurance Company | 297 | 3.0 |
| Mitsui Sumitomo Insurance Co., Ltd. | 297 | 3.0 |
| Britel Fund Trustees Limited | 297 | 3.0 |
| Total | 9,900 | 100.0% |

Directors and Staff

As of June 30, 2017, the directors and corporate auditors of NBFM are as follows. The staff other than directors and auditors of NBFM is comprised of 26 persons.

| Name of Directors and Auditors | Title |
|--------------------------------|---|
| Kenichi Tanaka | President & CEO (standing) |
| Morio Shibata | Director, Head of Investment & Finance Group (standing) |
| Miki Takahashi | Director, Head of Administration Group (standing) |
| Hiromu Yamanaka | Director |
| Fuminori Tamura | Director |
| Yoichi Kunikane | Corporate Auditor |
| Kenshi Ueda | Corporate Auditor |
| | |

.

Outline of Financial Condition

An outline of the financial condition of NBFM is as follows. Outline of principal assets and liabilities for the most recent fiscal year:

| As of March 31, 2017 | (Yen in millions) | |
|----------------------|-------------------|--|
| Total Assets | ¥2,476 | |
| Total Liabilities | 441 | |
| Total Net Assets | 2,035 | |



Independent Auditor's Report

To the Board of Directors of Nippon Building Fund Inc.:

We have audited the accompanying financial statements of Nippon Building Fund Inc.(a Japanese Real Estate Investment Trust), which comprise the balance sheets as at June 30, 2017 and December 31, 2016, and the statements of income, statements of changes in net assets and statements of cash flows for each of the six months ended June 30, 2017, December 31, 2016 and June 30, 2016, and a summary of significant accounting policies and other explanatory information.

Management's Responsibility for the Financial Statements

Management is responsible for the preparation and fair presentation of these financial statements in accordance with accounting principles generally accepted in Japan, and for such internal control as management determines is necessary to enable the preparation of financial statements that are free from material misstatements, whether due to fraud or error.

Auditor's Responsibility

Our responsibility is to express an opinion on these financial statements based on our audits. We conducted our audits in accordance with auditing standards generally accepted in Japan. Those standards require that we comply with ethical requirements and plan and perform the audit to obtain reasonable assurance about whether the financial statements are free from material misstatement.

An audit involves performing procedures to obtain audit evidence about the amounts and disclosures in the financial statements. The procedures selected depend on our judgement, including the assessment of the risks of material misstatement of the financial statements, whether due to fraud or error. In making those risk assessments, we consider internal control relevant to the entity's preparation and fair presentation of the financial statement audit procedures that are appropriate in the circumstances, while the objective of the financial statement audit is not for the purpose of expressing an opinion on the effectiveness of the entity's internal control. An audit also includes evaluating the appropriateness of accounting policies used and the reasonableness of accounting estimates made by management, as well as evaluating the overall presentation of the financial statements.

We believe that the audit evidence we have obtained is sufficient and appropriate to provide a basis for our audit opinion.

Opinion

In our opinion, the financial statements present fairly, in all material respects, the financial position of Nippon Building Fund Inc. as at June 30, 2017 and December 31, 2016, and their financial performance and cash flows for each of the six months ended June 30, 2017, December 31, 2016 and June 30, 2016 in accordance with accounting principles generally accepted in Japan.

KPMG AZSA LLC

October 24, 2017 Tokyo, Japan

> KPMG AZSA LLC, a limited liability audit corporation incorporated under the Japanese Certified Public Accountants Law and a member firm of the KPMG network of independent member firms affiliated with KPMG international Cooperative ("KPMG International"), a Swess entity.

DISCLAIMER

This document has been prepared solely for the purpose of providing U.K. and Dutch investors with certain information under Article 23 of the European Alternative Investment Fund Managers Directive (European Directive 2011/61/EU) as implemented in their respective jurisdictions, and does not constitute an offer to sell or a solicitation of any offer to buy the units of Nippon Building Fund Inc. ("NBF" or the "AIF"). Accordingly, you should not use this document for any other purpose.

Netherlands

The units of NBF are being marketed in the Netherlands under Section 1:13b of the Dutch Financial Supervision Act (Wet op het financieel toezicht, or the "Wft"). In accordance with this provision, Nippon Building Fund Management Ltd. (the "AIFM") has notified the Dutch Authority for the Financial Markets certain matters in accordance with the AIFMD. The units of NBF will not, directly or indirectly, be offered, sold, transferred or delivered in the Netherlands, except to or by individuals or entities that are qualified investors (gekwalificeerde beleggers) within the meaning of Article 1:1 of the Wft, and as a consequence neither the AIFM nor NBF is subject to the license requirement pursuant to the Wft. Consequently, neither the AIFM nor NBF is subject to supervision of the Dutch Central Bank (De Nederlandsche Bank, "DNB") or the Netherlands Authority for Financial Markets (Autoriteit Financiële Markten, the "AFM") and this Article 23 AIFMD prospectus is not subject to approval by the AFM. No approved prospectus is required to be published in the Netherlands pursuant to Article 3 of the European Directive 2003/71/EC (the EU Prospectus Directive) as amended and implemented in Netherlands law. The AIFM is therefore solely subject to limited ongoing regulatory requirements as referred to in Article 42 of the AIFMD.

United Kingdom

Units of NBF are being marketed in the United Kingdom pursuant to Article 59 of the United Kingdom Alternative Investment Fund Managers Regulations 2013. In accordance with this provision, the AIFM has notified the Financial Conduct Authority (the "FCA") certain matters in accordance with the AIFMD.

For the purposes of the United Kingdom Financial Services and Markets Act 2000 ("FSMA") NBF is an unregulated collective investment scheme which has not been authorized by the FCA.

Accordingly, any communication of an invitation or inducement to invest in NBF may be made to persons in the United Kingdom only if the communication falls within one or more of the categories of exempt financial promotions under the Financial Services and Markets Act (Financial Promotion) Order 2005 (the "Order"), such as financial promotions communicated to:

- (1) persons who are investment professionals, as defined in article 19 of the Order;
- (2) persons who are high net worth companies, unincorporated associations, or other entities listed in article 49 of the Order,

or if the communication is made to persons to whom such an invitation or inducement may otherwise lawfully be communicated. The distribution of this document to any person in the United Kingdom in circumstances not falling within one of the above categories is not permitted and may contravene FSMA. No person falling outside those categories should treat this document as constituting a promotion to him, or act on it for any purposes whatever.

In relation to each Member State of the European Economic Area (the "EEA") which has implemented the Prospectus Directive (each, a Relevant Member State), with effect from and including the date on which the Prospectus Directive is implemented in that Relevant Member State (the Relevant Implementation Date) no offer of units of NBF may be made to the public in that Relevant Member State except in circumstances falling within Article 3(2) of the Prospectus Directive, provided that no such offer of units shall require the publication of a prospectus pursuant to Article 3 of the Prospectus Directive, or a supplement to a prospectus pursuant to Article 16 of the Prospectus Directive.

For the purposes of this provision, the expression "an offer of units to the public" in relation to any units in any Relevant Member State means the communication in any form and by any means of sufficient information on the terms of the offer and the units to be offered so as to enable an investor to decide to purchase or subscribe the units, as the same may be varied in that Member State by any measure implementing the Prospectus Directive in that Member State, the expression "Prospectus Directive" means Directive 2003/71/EC (and amendments thereto, including the 2010 PD Amending Directive, to the extent implemented in the Relevant Member State), and includes any relevant implementing measure in the Relevant Member State and the expression "2010 PD Amending Directive" means Directive 2010/73/EU.

The units of NBF are not intended, from 1 January 2018, to be offered, sold or otherwise made available to and, with effect from such date, should not be offered, sold or otherwise made available to any retail investor in the EEA. For these purposes, a retail investor means a person who is one (or more) of: (i) a retail client as defined in point (11) of Article 4(1) of Directive 2014/65/EU (as amended, "MiFID II"); (ii) a customer within the meaning of Directive 2002/92/EC (as amended, "IMD"), where that customer would not qualify as a professional client as defined in point (10) of Article 4(1) of MiFID II; or (iii) not a qualified investor as defined in the Prospectus Directive. Consequently no key information

document required by Regulation (EU) No 1286/2014 (the "PRIIPs Regulation") for offering or selling the units of NBF or otherwise making them available to retail investors in the EEA has been prepared and therefore offering or selling the units of NBF or otherwise making them available to any retail investor in the EEA may be unlawful under the PRIIPs Regulation.

Japan

This document is not an offer to sell or a solicitation of any offer to buy the units of NBF in Japan.

| Article 23 (1)(a) | |
|---------------------|--|
| Objectives of the | Nippon Building Fund Inc. ("NBF" or the "AIF") invests in office buildings in the Tokyo Central |
| AIF. | Business Districts ("CBDs", which comprises the 23 wards of Tokyo), Other Greater Tokyo |
| | Areas (neighboring cities within Tokyo other than the 23 wards, such as Musashino and |
| | Tachikawa cities, as well as cities within the neighboring prefectures of Kanagawa, Chiba, |
| | Saitama, Ibaraki, Gunma and Tochigi prefectures, including the cities of Yokohama, Kawasaki, |
| | Chiba, Kashiwa and Saitama) and Other Cities (principal regional cities, including Sapporo, |
| | Sendai, Niigata, Shizuoka, Hamamatsu, Nagoya, Kyoto, Osaka, Kobe, Okayama, Hiroshima, |
| | Takamatsu, Fukuoka and Kumamoto). |
| | The basic policy of NBF is to operate assets with the objective of assuring steady growth and |
| | stable profits for the mid to long term. |
| Investment | The investment strategy of NBF aims to assure steady growth of and stable profits from NBF's |
| strategy. | portfolio for the mid to long term by considering the proportion of Japan's office stock by |
| | region. Specifically, the strategy divides the investment area into three areas consisting of |
| | Tokyo CBDs, Other Greater Tokyo Areas and Other Cities in such manner that 70% or more of |
| | total investment assets is allocated to Tokyo CBDs and Other Greater Tokyo Areas and 30% or |
| | less to Other Cities. The purpose of this area diversification is to minimize cash flow risks such |
| | as those due to earthquakes and risk of vacancies. In general, NBF fully exploits its unique |
| | characteristics when conducting investment activities. It is one of the largest listed J-REITs on |
| | the Tokyo Stock Exchange in terms of total assets, and is able to take advantage of Mitsui |
| | Fudosan Group's powerful information network, as well as the industry knowledge and |
| | familiarity that it has cultivated itself. NBF investment strategy focuses on expanding its asset |
| | portfolio by making aggressive acquisitions and flexible dispositions mainly of highly |
| | competitive office buildings, primarily in Tokyo CBDs while conducting appropriate risk |
| | management. |
| Types of assets the | Real estate, trust beneficiary interests in real estate, real estate securities, specified assets |
| AIF may invest in. | and other assets. |
| Techniques it may | NBF achieves its objective by investing in real estate consisting of buildings primarily used for |
| employ and all | offices with their underlying land located in the Tokyo CBDs, Other Greater Tokyo Areas and |
| associated risks. | Other Cities. NBF also invests in securities, beneficiary certificates representing beneficial |
| | interests in trusts and other assets backed by office properties. |
| | The principal risks with respect to investment in NBF are as follows: |
| | (1) General Risks |
| | (a) Risks concerning NBF's ability to make cash distributions |
| | (b) Risks concerning resale or redemption of investment units or investment corporation bonds |
| | |

- (c) Risks concerning market price fluctuations of the investment units or investment corporation bonds
- (d) Risks concerning changes to treatment of investment corporations under legal, taxation and other systems
- (e) Risks concerning dilution of per-unit value through the issuance of new investment units
- (f) Risks concerning merger of investment corporations
- (2) Risks Related to Product Structure and Affiliates of NBF
 - (a) Risks concerning investment units or investment corporation bonds as financial products
 - (b) Risks concerning fluctuations in revenues, expenditures and cash flow
 - (c) Risks concerning loan-to-value ratio
 - (d) Risks concerning borrowings and investment corporation bonds
 - (e) Risks concerning insider trading
 - (f) Risks concerning the asset manager
 - (g) Risks concerning office management service providers
 - (h) Risks concerning dependency on NBF's affiliates
 - (i) Risks concerning conflict of interests between NBF and other corporations involved with the management of NBF
 - (j) Risks concerning changes to NBF's investment policy
 - (k) Risks concerning tenant leasehold deposits and security deposits
 - (I) Risks of NBF going bankrupt or its registration being cancelled
 - (m) Risks arising from bankruptcy of the seller of properties
- (3) Risks Related to Real Estate
 - (a) Risks concerning illiquidity in the real estate market and transactional costs
 - (b) Risks concerning the defective title, design, construction (such as piles and beams), quality of materials or other defects or problems in the properties
 - (c) Risks concerning competition in acquisition of properties
 - (d) Risks concerning competition in seeking tenants
 - (e) Risks concerning co-owned properties
 - (f) Risks concerning compartmentalized ownership of buildings
 - (g) Risks concerning properties on leased lands
 - (h) Risks concerning leased properties
 - (i) Risks concerning properties not in operation (including properties under development)
 - (j) Risks concerning hazardous materials and radioactive contamination

- (k) Risks concerning strict environmental liabilities for the properties
- Risks concerning reliance on expert appraisals and engineering, environmental and seismic reports as well as industry and market data
- (m) Risks concerning lease contracts in Japan
- (n) Risks concerning building damage and loss due to fire, explosion, lightning, wind, hail, snow, floods, electrical and mechanical hazards and other unexpected accidents
- (o) Risks concerning building damage and loss due to fire, explosion and collapse caused by earthquakes and other disasters such as eruptions, tsunami and liquefaction
- (p) Risks concerning the concentration of properties in the portfolio in certain areas
- (q) Risks concerning tenants' financial status and insolvency
- (r) Risks concerning fluctuation of profits due to a limited number of tenants
- (s) Risks concerning subleases
- (t) Risks concerning ownership liabilities related to real estate
- (u) Risks concerning repair and maintenance costs related to real estate
- (v) Risks concerning liability as the seller of properties
- (w) Risks related to holding partnership interests
- (x) Risks concerning complexity of ownership and other interests of properties and inaccuracy of real estate registration
- (y) Risks concerning administrative rules and regulations and prefectural or municipal ordinances for real estate
- (z) Risks concerning establishment of new or revisions of existing laws and regulations
- (aa) Risks concerning conclusion of post-dated sale agreements (forward commitment contracts)
- (4) Risks Related to Trust Beneficiary Rights
 - (a) Risks concerning investments in trust beneficiary interests
 - (b) Risks concerning liquidity of beneficiary interests
 - (c) Risks concerning insolvency of the trustee
- (5) Risks Related to Taxation
 - (a) Risks of failure to satisfy pass-through requirements due to inability to pay dividends and other reasons
 - (b) Risks of failure to satisfy pass-through requirements due to excessive amount of tax burden
 - (c) Risk of additional tax liability as a result of a tax audit, which could, among other

| | things, retroactively cause us to fail to satisfy pass-through requirements |
|---------------------|--|
| | (d) Risks that preferential tax measures associated with real estate acquisitions |
| | cannot be applied |
| | (e) Risks of failure to satisfy pass-through requirements due to treatment of NBF as a |
| | family corporation under Japanese tax law. |
| | (f) Risks of failure to satisfy pass-through requirements due to borrowings from |
| | companies or individuals other than institutional investors |
| | (g) Risks of failure to satisfy pass-through requirements due to the composition of |
| | investors |
| | (h) Risks concerning revisions of the general taxation system |
| | (i) Risks that tax burdens will increase due to discrepancies between accounting |
| | treatment and tax treatment |
| Any applicable | NBF is subject to investment restrictions under Japanese laws and regulations (e.g., the Act on |
| investment | Investment Trusts and Investment Corporations (the "ITA"), the Financial Instruments and |
| restrictions. | Exchange Act (the "FIEA")) as well as its articles of incorporation. |
| | |
| | NBF must invest primarily in specified assets as defined in the ITA. Specified assets include, |
| | but are not limited to, securities, real estate, leaseholds of real estate, surface rights |
| | (chijō-ken) (i.e., right to use land for the purpose of having a structure on it) or trust |
| | beneficiary interests for securities or real estate, leaseholds of real estate or surface rights. A |
| | listed J-REIT must invest substantially all of its assets in real estate, real estate-related assets |
| | and liquid assets as provided by the listing requirements. Real estate in this context includes, |
| | but is not limited to, real estate, leaseholds of real estate, surface rights, and trust beneficiary |
| | interests for these assets, and real estate-related assets in this context include, but are not |
| | limited to, anonymous association (tokumei kumiai) interests for investment in real estate. |
| | Pursuant to the ITA, investment corporations may not independently develop land for housing |
| | or to construct buildings, but must outsource such activities. |
| Circumstances in | NBF may take out loans or issue long-term or short-term investment corporation bonds for |
| which the AIF may | the purpose of investing in properties, conducting repairs and related work, paying cash |
| use leverage. | distributions, operating capital, repaying obligations (including repayment of tenant leasehold |
| _ | or security deposits, and obligations related to loans or long-term or short-term investment |
| | corporation bonds) and other activities. |
| The types and | Loans or investment corporation bonds. Currently, all of NBF's outstanding long- and |
| sources of leverage | short-term loans as well as outstanding investment corporation bonds are unsecured and |
| permitted and | unguaranteed. |
| associated risks. | |
| | Loans or investment corporation bonds in which NBF enters or NBF issues may be subject to |
| | restrictive covenants in connection with any future indebtedness that may restrict operations |
| L | , |

| | balance be paid. In the event of an increase in interest rates, to the extent that NBF has any debt with unhedged floating rates of interest or NBF incurs new debt, interest payments may increase, which in turn could reduce the amount of cash available for distributions to unitholders. Higher interest rates may also limit the capacity for short- and long-term borrowings, which |
|---|--|
| | would in turn limit NBF's ability to acquire properties, and could cause the market price of the units to decline. |
| Any restrictions on leverage. | The maximum amount of each loan and investment corporation bond issuance will be 1 trillion yen, and the aggregate amount of all such debt will not exceed 1 trillion yen. |
| Any restrictions on collateral and asset reuse arrangements. | No applicable arrangements. |
| Maximum level of leverage which the AIFM is entitled to employ on behalf of the AIF. | NBF has set an upper limit of 56% as a general rule for its loan-to-value, or LTV, ratio, which is the ratio of (x) the aggregate principal amount of borrowings and investment corporation bonds to (y) the total assets of NBF's portfolio, in order to operate with a stable financial condition. NBF may, however, temporarily exceed such levels as a result of property acquisitions or other events. |
| Article 23(1) (b) | |
| Procedure by which the AIF may change its investment strategy / investment policy. | Amendment of the articles of incorporation. Amendment requires a quorum of a majority of the total issued units and at least a two-thirds vote of the voting rights represented at the meeting. Unitholders should note, however, that under the ITA and our articles of incorporation, unitholders who do not attend and exercise their voting rights at a general meeting of unitholders are deemed to be in agreement with proposals submitted at the meeting, except in cases where contrary proposals are also being submitted. Additionally, the guidelines of the AIFM, which provide more detailed policies within NBF's overall investment strategy and policy, can be modified without such formal amendment of the articles of incorporation. |
| Article 23(1) (c) | |
| / | NBF has entered into the following agreements with Mitsui Fudosan Co., Ltd.: |

relationship entered into for the purpose of investment, including jurisdiction, applicable law, and the existence or not of any legal instruments providing for the recognition and enforcement of judgments in the territory where the AIF is established.

- Direct lease agreements with Mitsui Fudosan Co., Ltd. as tenant;
- Purchase and sale agreements regarding certain NBF assets originally held by Mitsui Fudosan Co., Ltd., and management contracts with regard to such assets; and
- Agreements for the development of certain properties.

NBF has entered into the following agreements with Sumitomo Mitsui Trust Bank, Limited:

- A custody agreement regarding NBF's assets;
- A transfer agent agreement regarding the units;
- Loan agreements over certain of our short- and long-term loans;
- Agreements establishing Sumitomo Mitsui Trust Bank, Limited as the trustee for certain trust beneficiary rights held by NBF; and
- Various agreements related to our investment corporation bond offerings.

NBF has entered into the following agreements with Sumitomo Life Insurance Company:

- Loan agreements over certain of our long-term loans;
- Lease agreements for certain properties with Sumitomo Life Insurance Company as tenant; and
- Purchase and sale agreements regarding certain NBF assets originally held by Sumitomo Life Insurance Company.

All of the above agreements are governed by Japanese law.

NBF is not involved in or threatened by any legal arbitration, administrative or other proceedings, the results of which might, individually or in the aggregate, be material.

NBF is a corporate-type investment trust in the form of investment corporation (toshi hojin) provided for under the ITA. Therefore, the relationship between NBF and its unitholders is governed by NBF's articles of incorporation (as opposed to individual agreements), which can be amended from time to time upon resolution of a general unitholders' meeting. NBF's articles of incorporation stipulate rules relating to general unitholders meetings, including the convocation, setting of record date, exercise of voting rights, resolutions and election of NBF's directors.

The relationship between NBF and its unitholders is also governed by, and is subject to the provisions of, Japanese law, including the ITA.

The courts in Japan would recognize as a valid judgment any final and conclusive civil judgment for monetary claims (which, for this purpose, are limited to those of a purely civil nature and do not include monetary claims of the nature of criminal or administrative sanction, such as punitive damages, even though they take the form of civil claims) against NBF obtained in a foreign court provided that (i) the jurisdiction of such foreign court is admitted under the laws of Japan, (ii) NBF has received service of process for the

| | commencement of the relevant proceedings, otherwise than by a public notice or any method comparable thereto, or has appeared without any reservation before such foreign court, (iii) neither such judgment nor the relevant proceeding is repugnant to public policy as applied in Japan, (iv) there exists reciprocity as to the recognition by such foreign court of a final judgment obtained in a Japanese court and (v) there is no conflicting judgement on the subject matter by any Japanese court. |
|---|--|
| Article 23(1) (d) | |
| The identity of the AIFM, AIF's depositary, auditor and any other service providers and a description of their duties and | AIFM (Asset Manager): Nippon Building Fund Management Ltd. Auditor: KPMG AZSA LLC Custodian and Transfer Agent: Sumitomo Mitsui Trust Bank, Ltd. Service providers owe contractual obligations under their respective agreements with the AIF or AIFM, as the case may be. In addition, the FIEA provides that an asset manager owes a J-REIT a fiduciary duty and must conduct its activities as the asset manager in good faith. The FIEA also prohibits an asset manager from engaging in certain specified conduct, including |
| the investors' rights thereto. Article 23(1) (e) | entering into transactions outside the ordinary course of business or with related parties of the asset manager that are contrary to or violate the J-REIT's interests. Pursuant to the ITA, the unitholders have the right to approve the execution or termination of the asset management agreement at a general meeting of unitholders. |
| Description of how the AIFM complies with the requirements to cover professional liability risks (own | Not applicable. |
| funds / professional indemnity insurance). | |
| professional indemnity | Not applicable. There is no delegation of such functions beyond the AIFM, which is |

| and of any | |
|---------------------|--|
| safekeeping | |
| function delegated | |
| by the depositary, | |
| the identification | |
| of the delegate and | |
| any conflicts of | |
| interest that may | |
| arise from such | |
| delegations. | |
| Article 23(1) (g) | |
| Description of the | NBF makes investment decisions based on its investment strategies and in accordance with its |
| AIF's valuation | articles of incorporation and based on the results of due diligence, including the valuation of |
| procedure and | properties and consideration of the property appraisal value. The methods and standards that |
| pricing | NBF uses for the evaluation of assets are based on the Regulations Concerning the |
| methodology, | Calculations of Investment Corporations, as well as the Regulations Concerning Real Estate |
| including the | Investment Trusts and Real Estate Investment Corporations and other regulations stipulated |
| methods used in | by ITA, in addition to Japanese GAAP. J-REITs may only use the valuation methods prescribed |
| valuing | in the rules of the Investment Trusts Association, Japan, which emphasize market price |
| hard-to-value | valuation. |
| assets. | |
| | Regarding hard to value assets, such assets comprise tenant security deposits including trust |
| | accounts. Security deposits from tenants are not subject to fair value disclosure because they |
| | are not marketable, and actual deposit period is not estimable as leases may be cancelled, |
| | renewed or re-signed even if a lease term is set in the lease contract. This makes a reasonable |
| | estimate of future cash flows difficult. Valuation of such hard to value assets is included in the |
| | notes to our financial statements. |
| | |
| | If asset valuation methods other than those mentioned in the paragraphs above are to be |
| | used in order to determine values for asset management reports, etc., valuation shall be |
| | conducted in the following manner. |
| | (1) Real estate, real estate leasehold rights and surface rights |
| | In principle, valuation shall be based on the appraisal by a real estate appraiser. |
| | (2) Trust beneficiary interests and equity interests in anonymous associations and voluntary |
| | associations |
| | |
| | Valuation shall be made by calculating the value of the equity interests in anonymous |
| | associations or voluntary associations in relation to real estate, real estate leasehold rights or |

| | surface rights, or the value of the trust beneficiary interests obtained by subtracting the amount of liabilities from the aggregate value of assets after (i) determining valuation as described in (1) above with respect to trust assets or the assets of anonymous associations composed of real estate, real estate leasehold rights or surface rights and (ii) determining valuation in accordance with general accepted accounting principles in Japan with respect to trust assets or voluntary associations composed of financial assets. |
|---|---|
| Article 23(1) (h) | |
| Description of the AIF's liquidity risk management, including redemption rights in normal and exceptional circumstances and existing redemption arrangements with investors. | NBF seeks to manage the capital resources and liquidity sources to provide adequate funds for current and future financial obligations and other cash needs and acquisitions. NBF has entered into credit lines in the amount of 60 billion yen as of June 30, 2017, and has entered into loans and has issued investment corporation bonds in the past. While loans and investment corporation bonds are exposed to liquidity risk, such risk is managed in ways suc as by diversifying the means of funding and lending institutions, dispersing repayment dates establishing committed credit lines, and keeping sufficient liquidity in hand. NBF is a closed-end investment corporation, and unitholders are not entitled to request the redemption of their investment. |
| Article 23(1) (i) | |
| Description of all fees, charges and expenses and a maximum amount which is directly / indirectly borne by the investors. | • Compensation: The articles of incorporation provide that the AIF may pay its executive and supervisory officers up to 700,000 yen per month. The board of office |
| expenses and a maximum amount which is directly / indirectly borne by | is responsible for determining a reasonable compensation amount for the executive officer and each of the supervisory officers. Asset Management Fee: The AIF will pay the Asset Manager an asset management for as follows: |
| expenses and a maximum amount which is directly / indirectly borne by | officer and each of the supervisory officers. Asset Management Fee: The AIF will pay the Asset Manager an asset management for the supervisory officers. |

Management Fees 3 – In the event that Real Estate is newly acquired (or acquired in connection with a merger executed by NBF), compensation equivalent to the total amount of the acquisition price of said Real Estate (meaning the acquisition price of both land and buildings, and in the event of the simultaneous acquisition of multiple units of Real Estate, the acquisition price of each item, provided, however, that national consumption tax, regional consumption tax and miscellaneous costs of acquisition are excluded) multiplied by the following percentage rates will, in principle, be payable, provided, however, that with the approval of the officers of NBF, compensation may be calculated using different rates not exceeding the following rates.

| The portion up to and including ¥10,000 million | 0.5% |
|---|---------|
| The portion exceeding ¥10,000 million up to and | |
| including ¥30,000 million | 0.2% |
| The portion exceeding ¥30,000 million up to and | |
| including ¥50,000 million | 0.05% |
| The portion exceeding ¥50,000 million | nothing |

In addition to the above, NBF will pay the Asset Manager a management agent fee as follows: 3,000,000 yen per year for services related to the meetings of the board of officers and 5,000,000 yen per meeting for services related to the meeting of unitholders.

• Custodian Fee: The AIF will pay the Custodian as follows:

A yearly fee calculated as follows:

The amount of total assets as indicated at the beginning of the period trial balance x 0.01%

• Transfer Agent Fee (Standard Fee):

Standard transfer agent fees are for services such as the preparation, maintenance and storage of NBF's unitholder register; and preparation of materials concerning end-of-period unitholder statistical data (number of unitholders, total units held, distribution per geographic area). Monthly standard fees are determined by calculating one sixth of the total number of unitholders falling under each section as shown below. There is a minimum monthly fee of ¥200,000.

| Up to 5,000 | 480 yen |
|-------------------|---------|
| 5,001 to 10,000 | 420 yen |
| 10,001 to 30,000 | 360 yen |
| 30,001 to 50,000 | 300 yen |
| 50,001 to 100,000 | 260 yen |

| | More than 100,001 225 yen |
|--------------------|--|
| | NBF also pays certain <i>de minimis</i> fees in addition to the standard fee in connection with the administration and handling of distributions (minimum of 350,000 yen per distribution) and other shareholder related functions. |
| | Auditor Fee: NBF may pay the accounting auditor up to ¥20 million per fiscal period. The board of officers is responsible for determining the compensation amount for the accounting auditor. Accounting Service Fee One 12th of the following in either (1) or (2) below each month: A fixed amount of 10,900,000 yen. A variable amount calculated at April 1 and October 1 of each year in accordance with the following: Fewer than 30 properties |
| | properties 400,000 yen per property |
| | Miscellaneous NBF also pays fees to certain service providers in connection with: Administration of special accounts; Office management; Property control; Property transfer; Referral of tenants; Property development; Tax administration; and Administration for investment corporation bonds governance |
| Article 23(1) (j) | |
| Description of the | Under Article 77 paragraph 4 of the ITA, which applies the requirements of Article 109 |
| AIFM's procedure | paragraph 1 of the Companies Act to investment corporations, investment corporations are |
| to ensure fair | required to treat unitholders equally depending on the number and content of units held. In |
| treatment of | addition, upon liquidation, the allotment of residual assets to unitholders is required to be |
| investors and | made equally depending on the number units held under Article 77 paragraph 2 item 2 and |

| details of any | Article 158 of the ITA. | | | |
|---|--|-------------------------|--------------------------|-------------------------|
| preferential | | | | |
| treatment received | | | | |
| by investors, | | | | |
| including detailing | | | | |
| the type of investors and their | | | | |
| | | | | |
| legal or economic links with the AIF | | | | |
| or AIFM. | | | | |
| Article 23(1) (k) | | | | |
| The latest annual | Additional information may | he found in our mos | st recent semi-annua | l report prepared in |
| report referred to | accordance with Article 22 o | | | |
| in Article 22(1). | located at 38th Floor, GranT | | | - |
| | 100-6738, Japan. | okyo worth rower, t | | |
| Article 23(1) (I) | 100 07 30, Jupan. | | | |
| The procedure and | NBF is authorized under the | articles of incorpora | ation to issue up to 4 | million units Its units |
| conditions for the | have been listed on the Tokyo Stock Exchange since September 10, 2001. Secondary market | | | |
| issue and sale of | sales and transfers of units will be conducted in accordance with the rules of the Tokyo Stock | | | |
| the units. | Exchange. Unit prices on the Tokyo Stock Exchange are determined on a real-time basis by the | | | |
| | equilibrium between bids ar | - | - | - |
| | limit the maximum range of | - | _ | |
| | according to the previous da | | | , , |
| Article 23(1) (m) | | , , | | |
| Latest net asset | NBF's unit's latest market pr | rice is publicly availa | ble at the Tokyo Sto | ck Exchange or from |
| value of the AIF or | financial information vendor | rs at | | |
| latest market price | http://www.reuters.com/fination | nce/stocks/overview | <u>?symbol=8951.T</u> | |
| of the unit or share | | | | |
| of the AIF. | | | | |
| Article 23(1) (n) | | | | |
| Details of the | The units of NBF were listed on the Tokyo Stock Exchange on September 10, 2001. | | | |
| historical | The most recent five fiscal p | eriod performance o | of the units is as follo | ows. |
| performance of the | Fiscal period (six months | Total Assets | Total Net Assets | Net Assets per unit |
| AIF, where | ended) | (JPY million) | (JPY million) | (base value) (JPY) |
| available. | June 30, 2017 | 1,023,900 | 537,002 | 380,313 |
| | December 31, 2016 | 1,030,434 | 536,413 | 379,896 |
| | | | | |

| | December 31, 2015 | 1,012,708 | 534,287 | 378,390 |
|-----------------------|----------------------------|---------------------|------------------------|------------------------------|
| | June 30, 2015 | 1,022,385 | 534,306 | 378,403 |
| Article 23(1) (o) | | | | |
| Identity of the | No applicable prime brok | er. | | |
| prime broker, any | | | | |
| material | | | | |
| arrangements of | | | | |
| the AIF with its | | | | |
| prime brokers, how | | | | |
| conflicts of interest | | | | |
| are managed with | | | | |
| the prime broker | | | | |
| and the provision | | | | |
| in the contract with | | | | |
| the depositary on | | | | |
| the possibility of | | | | |
| transfer and reuse | | | | |
| of AIF assets, and | | | | |
| information about | | | | |
| any transfer of | | | | |
| liability to the | | | | |
| prime broker that | | | | |
| may exist. | | | | |
| Article 23(1) (p) | | | | |
| Description of how | The AIFM will disclose the | e matters described | d in Articles 23(4) an | d 23(5) periodically through |
| and when periodic | its Internet website and s | emi-annual report | | |
| disclosures will be | | | | |
| made in relation to | | | | |
| leverage, liquidity | | | | |
| and risk profile of | | | | |
| the assets, | | | | |
| pursuant to Articles | | | | |
| 23(4) and 23(5). | | | | |
| Article 23(2) | | | | |
| The AIFM shall | Not applicable. | | | |
| inform the | | | | |
| investors before | | | | |

| they invest in the | |
|---|---|
| AIF of any | |
| arrangement made | |
| by the depositary | |
| to contractually | |
| discharge itself of | |
| liability in | |
| accordance with | |
| Article 21(13). | |
| The AIFM shall also Not applicable | |
| inform investors of | |
| any changes with | |
| respect to | |
| depositary liability | |
| without delay. | |
| Article 23(4)(a) | |
| Percentage of the AIF's assets which | There are no assets that are subject to special arrangements arising from |
| are subject to special arrangements | their illiquid nature. |
| arising from their illiquid nature. The | |
| percentage shall be calculated as the | |
| net value of those assets subject to | |
| special arrangements divided by the | |
| net asset value of the AIF concerned | |
| Overview of any special | There are no such special arrangements. |
| arrangements, including whether | |
| they relate to side pockets, gates or | |
| other arrangements. | |
| Valuation methodology applied to | There are no such special arrangements. |
| assets which are subject to such | |
| arrangements. | |
| How management and performance | There are no such special arrangements. |
| fees apply to such assets. | |
| Article 23(4)(b) | |
| Any new arrangements for managing | |
| the liquidity of the AIF. | disclosed at an appropriate time. |
| For each AIF that the AIFM manages | Any new arrangements or change in applicable arrangements will be |
| that is not an unleveraged closed-en | |
| AIF, notify to investors whenever the | У |

| s. |
|----|
| |
| |
| |
| |
| |
| re |
| |
| |

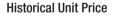
| employed by the AIFM to manage | |
|---------------------------------------|--|
| those risks. | Deposits are exposed to risks of failure of the financial institution holding |
| | the deposit and other credit risks, but such risks are controlled by striving to |
| | diversify the financial institutions holding the deposits. |
| | |
| | Funds from debts and investment corporation bonds are mainly used for |
| | asset acquisition or debt repayment, etc. While loans and investment |
| | corporation bonds are exposed to liquidity risk, such risk is managed in |
| | ways such as by diversifying the means of funding and lending institutions, |
| | dispersing repayment dates, establishing committed credit lines, and |
| | keeping sufficient liquidity in hand. Our credit line is in the amount of 60 |
| | billion yen; no amount has been drawn down as of June 30, 2017. |
| | |
| | Debt with a floating interest rate is exposed to interest rate fluctuation |
| | risks, but the impact that interest rate rises have on the operations is |
| | limited by maintaining the proportion of debt that is long-term fixed-rate |
| | debt at high levels, and setting a procurement limit depending on the |
| | economic and financial environment, terms of lease agreements with |
| | tenants, asset holding period and other factors. |
| | |
| | Furthermore, derivative transactions (interest rate swap transactions) are |
| | available as hedging instruments to mitigate the risks of rises in floating |
| | interest rates. |
| | |
| | Tenant security deposits are exposed to liquidity risk arising from vacating |
| | of properties by tenants due to the termination of contract. |
| | NBF manages this risk by monitoring forecasted cash flows on a monthly |
| | basis to ensure it has sufficient funds. |
| Measures to assess the sensitivity of | No such measures have been implemented. |
| the AIF's portfolio to the most | |
| relevant risks to which the AIF is or | |
| could be exposed. | |
| If risk limits set by the AIFM have | No such situation has occurred. |
| been or are likely to be exceeded and | |
| where these risk limits have been | |
| exceeded a description of the | |
| circumstances and the remedial | |
| measures taken. | |

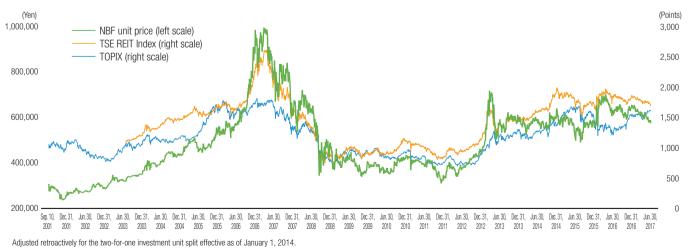
| Article 23(5)(a) | | |
|---|---|--|
| Any changes to the maximum amount | Any new arrangements or change in applicable arrangements will be | |
| of leverage which the AIFM may | disclosed at an appropriate time. | |
| employ on behalf of the AIF, | | |
| calculated in accordance with the | | |
| gross and commitment methods. This | | |
| shall include the original and revised | | |
| maximum level of leverage calculated | | |
| in accordance with Articles 7 and 8 of | | |
| Regulation (EU) No 231/2013, | | |
| whereby the level of leverage shall be | | |
| calculated as the relevant exposure | | |
| divided by the net asset value of the | | |
| AIF. | | |
| Any right of the reuse of collateral or | No such right or guarantee exists. | |
| any guarantee granted under the | | |
| leveraging agreement, including the | | |
| nature of the rights granted for the | | |
| reuse of collateral and the nature of | | |
| the guarantees granted. | | |
| Details of any change in service | Any new arrangements or change in applicable arrangements will be | |
| providers relating to the above. | disclosed at an appropriate time. | |
| Article 23(5)(b) | | |
| Information on the total amount of | The aggregate amount of debt with interest is JPY 425,250 million as of | |
| leverage employed by the AIF | June 30, 2017. | |
| calculated in accordance with the | | |
| gross and commitment methods. | | |

Fiscal Periods Unitholders Six months ending June 30 and December 31 Financial institutions Other domestic corporations 349 (2.5%) 205 (1.5%) Overseas investors 506 (3.6%) Securities companies 20 (0.1%) **Total Number of Units Issued** Total number Individuals and others of unitholders: 12,959 (92.3%) 32nd Period (From January 1, 2017 to June 30, 2017) 1,412,000 units 14,039 31st Period (From July 1, 2016 to December 31, 2016) 1,412,000 units Securities companies Individuals and others 26,718 (1.9%) 60,882 (4.3%) **Distribution per Unit** Overseas investors Total number 394,639 (27.9%) Confirmed distribution for the 32nd Period of units: 1,412,000 For the operating period from (January 1, 2017 to June 30, 2017) (6 months) ¥9,129 per unit Other domestic corporations 87,809 (6.2%) Expected distribution for the 33rd Period For the operating period from (July 1, 2017 to December 31, 2017) (6 months) ¥9,210 per unit Financial institutions 841,952 (59.6%)

Top 10 Unitholders

| Name | Number of Units Held | Percentage of Total |
|---|----------------------|---------------------|
| Japan Trustee Services Bank, Ltd. | 294,957 | 20.9 |
| Trust & Custody Services Bank, Ltd. | 127,650 | 9.0 |
| The Master Trust Bank of Japan, Ltd. | 127,114 | 9.0 |
| The Nomura Trust and Banking Co., Ltd. | 54,387 | 3.9 |
| Mitsui Fudosan Co., Ltd. | 47,630 | 3.4 |
| STATE STREET BANK WEST CLIENT - TREATY 505234 | 26,685 | 1.9 |
| STATE STREET BANK - WEST PENSION FUND CLIENTS - EXEMPT 505233 | 26,492 | 1.9 |
| Sumitomo Life Insurance Company | 24,512 | 1.7 |
| STATE STREET BANK AND TRUST COMPANY 505012 | 23,532 | 1.7 |
| STATE STREET BANK AND TRUST COMPANY 505223 | 21,340 | 1.5 |





NBF Report January - June 2017 85

| Corporate Office | 38th Floor, GranTokyo North Tower, 9-1, Marunouchi 1-chome, Chiyoda-ku, Tokyo 100-6738, Japan +81-3-6259-8681 http://www.nbf-m.com/nbf_e/ | |
|---------------------------------------|---|--|
| Date of Inception | March 16, 2001 | |
| Capital | Contributed capital and units issued and outstanding: ¥519,125 million 1,412,000 units | |
| Unitholders | 14,039 | |
| Transfer Agent | Sumitomo Mitsui Trust Bank, Ltd. 4-1, Marunouchi 1-chome, Chiyoda-ku, Tokyo 100-8233, Japan | |
| Business Office of the Transfer Agent | Stock Transfer Agency Department of Sumitomo Mitsui Trust Bank, Ltd. 8-4, Izumi 2-chome, Suginami-ku, Tokyo 168-0063, Japan +81-3-3323-7111 | |
| Independent Auditors | KPMG AZSA LLC AZSA Center Building 1-2, Tsukudo-cho, Shinjuku-ku, Tokyo 162-8551, Japan | |
| Investor Relations | For further information, please contact our asset management company: Investor Relations of Financial Department Nippon Building Fund Management Ltd. 38th Floor, GranTokyo North Tower, 9-1, Marunouchi 1-chome, Chiyoda-ku, Tokyo 100-6738, Japan +81-3-6259-8681 | |

Disclaimer

This document contains translations of selected information described in the Securities Report (*Yuka shoken hokokusho*) filed on September 28, 2017 pursuant to the Securities Exchange Law of Japan, and the Financial Statements and the Performance Information Report for the period from January 1, 2017 to June 30, 2017, of Nippon Building Fund Inc. prepared pursuant to the Investment Trust Law of Japan.

This English-language document was prepared solely for the convenience of and reference by overseas investors. It neither corresponds to the original Japanese documents nor is intended to constitute a disclosure document. The Japanese-language Securities Report and the Financial Statements and the Performance Information Report for the aforementioned period should always be referred to as originals of this document.

English terms for Japanese legal, accounting, tax and business concepts used herein may not be precisely identical to the concept of the equivalent Japanese terms. With respect to any and all terms herein, including without limitation, financial statements, if there exist any discrepancies in the meaning or interpretation thereof between the original Japanese documents and English statements contained herein, the original Japanese documents will always govern the meaning and interpretation. None of Nippon Building Fund Inc., Nippon Building Fund Management Ltd. or any of their respective directors, officers, employees, partners, unitholders/shareholders, agents or affiliates will be responsible or liable for the completeness, appropriateness or accuracy of English translations or the selection of the portions of any documents translated into English. No person has been authorized to give any information or make any representations other than as contained in this document in relation to the matters set out in this document, and if given or made, such information or representation must not be relied upon as having been authorized by Nippon Building Fund Inc., Nippon Building Fund Management Ltd. or any of their respective directors, officers, employees, partners, unitholders/ shareholders, agents or affiliates.

The financial statements of Nippon Building Fund Inc. have been prepared in accordance with generally accepted accounting principles in Japan (Japanese GAAP), which may materially differ in certain respects from generally accepted accounting principles in other jurisdictions.

Many provisions of this document contain forward-looking statements and information. We base these statements on our beliefs as well as our assumptions based solely on certain limited information currently available to us. Because these statements reflect our current views concerning future events, these statements involve known and unknown risks, uncertainties and assumptions. Our future performance could materially differ from those set out in these forward-looking statements. We do not undertake and will not undertake to release revisions of forward-looking statements to reflect future events or circumstances or of any other statements or information contained herein.





Nippon Building Fund Inc.

38th Floor, GranTokyo North Tower, 9-1, Marunouchi 1-chome, Chiyoda-ku, Tokyo 100-6738, Japan

http://www.nbf-m.com/nbf_e/